

FEDERAL MARITIME COMMISSION

An independent agency of the U.S. Government

Performance and Accountability Report

FISCAL YEAR 2020



Chairman Michael A. Khouri November 2020

Members of the Commission



Chairman Michael A. Khouri Appointed 2009 Term Expires 2021



Commissioner Daniel B. Maffei Appointed 2016 Term Expires 2022



Commissioner Rebecca F. Dye Appointed 2002 Term Expired 2020



Commissioner Louis E. Sola Appointed 2019 Term Expires 2023



Commissioner Carl Bentzel Appointed 2019 Term Expires 2024

CONTENTS

Con	tents	iii
MES	SSAGE FROM CHAIRMAN KHOURI	iv
PAR	T ONE: MANAGEMENT'S DISCUSSION and ANALYSIS	1
O	verview of the Commission	2
Re	egulatory Responsibility and Oversight	7
Fi	nancial Performance Overview	. 14
Fi	nancial Statement Highlights	. 16
Aı	nalysis of Systems, Controls, and Legal Compliance	. 19
Cł	hairman Khouri's Statement of Assurance	. 22
PAR	T TWO: ANNUAL PERFORMANCE REPORT	23
Aı	nnual Performance Report	. 24
PAR	T THREE: FINANCIAL INFORMATION	28
M	lessage from the Chief Financial Officer / Managing Director	. 29
Pr	rincipal Financial Statements	. 30
In	dependent Auditors' Report	. 34
PAR	T FOUR: OTHER INFORMATION	59
In	spector General's Statement on Management and Performance Challenges	. 60
	Comments on Inspector General's Statement	63
Fi	nancial Statement Audit Summary	. 64
M	lanagement Assurances Summary	. 64
In	nproper Payments Information Act	. 65
Fr	aud Reduction Report	. 68
Ci	ivil Monetary Penalty Adjustment for Inflation	. 70
Bi	iennial Review of User Fees	. 70

This Report can be downloaded at https://www.fmc.gov/about-the-fmc/performance-and-accountability-reports/

MESSAGE FROM CHAIRMAN KHOURI



Federal Maritime Commission Washington, D.C. 20573-0001

Office of the Chairman November 16, 2020

I am pleased to present the Fiscal Year 2020 Performance and Accountability Report (Report or PAR) for the Federal Maritime Commission. This report provides the results of this year's independent audit of the Commission's FY 2020 financial statements and measures actual performance against the Commission's five-year Strategic Plan.

The FMC works to ensure a competitive and reliable international ocean transportation supply system that supports the U.S. economy and protects the public from unfair and deceptive practices. International ocean shipping and the international supply chain are vital to our Nation's economy, moving more than \$1 trillion in U.S. exports and imports annually. By implementing and enforcing the Shipping Act of 1984 and other related maritime statutes, the FMC plays a vital role in strengthening American economic competitiveness through international shipping.

This report highlights the FMC's achievements in accomplishing its mission and meeting its strategic goals. Furthermore, this report shows our commitment to proper operational oversight, with safeguards in place to protect the agency and the public from financial risks. We take pride that for the 17th consecutive year, the Commission's financial statements have earned an unmodified ("clean") opinion, and the annual assessment of internal controls over operations, systems, and financial reporting identified no material weaknesses. We remain committed to ensuring the Commission's transparency and accountability to the American taxpayer. The performance and financial data contained in this report are reliable and complete.

The United States' economy relies heavily on the services provided by the industries and companies the Commission oversees. I am proud of the FMC's role in ensuring competition and integrity for America's ocean supply chain.

Sincerely,

/s/

Michael A. Khouri Chairman



PART ONE: MANAGEMENT'S DISCUSSION AND ANALYSIS

Fiscal Year 2020

OVERVIEW OF THE COMMISSION

HISTORY

First constituted over 100 years ago as the U.S. Shipping Board in the Shipping Act of 1916, the Federal Maritime Commission (FMC or Commission) was authorized in its current form as an Executive Branch agency in 1961. The Commission is an independent, non-CFO Act agency that regulates the international ocean transportation supply system (vessel liner carriers, ocean transportation intermediaries, and marine terminal operators). From its beginning, the Commission has worked to further competition and integrity for America's ocean supply chain.

MISSION

The FMC's mission is to ensure a competitive and reliable international ocean transportation supply system that supports the U.S. economy and protects the public from unfair and deceptive practices.

The Commission achieves its mission by ensuring that the fundamental dynamics of a free, open, and competitive ocean transportation market drive economic outcomes. The FMC is committed to faithfully administering the Shipping Act, employing a minimum of government intervention and regulatory costs, and placing a greater reliance on the marketplace.

THE FMC TODAY

Moving more than \$1 trillion in U.S. exports and imports each year, international ocean shipping is a critical component that supports our Nation's commerce. The industry continually adjusts and reacts to challenging market conditions. Carriers and marine terminal operators (MTOs) strive to find ways to cut costs and realize greater efficiencies, whether individually or through consolidation, mergers, or operational cooperation with their competitors under agreements filed with the FMC. Carrier- and MTO-concerted activity and changes in market structure require the FMC to quickly analyze and respond to the competitive impact of proposed or existing carrier and MTO agreements to guard against possible anticompetitive abuse of the filed agreement authority; to detect and address unreasonable increases in transportation costs or decreases in transportation services; and to address other activities prohibited by the Shipping Act.

The FMC ensures a competitive and reliable international ocean transportation supply system, in part, by balancing cost-containment strategies and cooperative working arrangements among carriers or MTOs with the legitimate business needs of the Nation's many exporters/importers to ensure their goods reach international markets efficiently and reliably. As the industry evolves and changes, the FMC will continue its focus upon competition and integrity for America's ocean supply chain by:

- Analyzing and monitoring key U.S. trade lanes;
- Assessing the competitive effects of agreement parties' activities, particularly focusing on issues of costs (freight rates), vessel capacity (supply) and equipment availability upon the business community;

- Licensing our Nation's non-vessel-operating common carriers (NVOCCs) and freight forwarders, (collectively ocean transportation intermediaries, or OTIs), registering foreign-based NVOCCs, and administering an effective surety bond program to ensure payment of judgments for damages by OTIs; and
- Monitoring changes taking place in the provision of chassis for the inland movement of containerized goods, and the competitive effects of changing carrier alliance structures, particularly as they may affect concerted procurement of carrier services in U.S. ports.

STATUTORY AUTHORITY

The principal statutes administered by the Commission, codified at 46 U.S.C. §§ 40101-44106 and § 3503, are:

- The Shipping Act of 1984, as amended (Shipping Act);
- The Foreign Shipping Practices Act of 1988 (FSPA);
- Section 19 of the Merchant Marine Act, 1920 (1920 Act);
- Sections 2 and 3 of Pub. L. No. 89-777, 80 Stat. 1350; and
- Section 834 of the Frank LoBiondo Coast Guard Authorization Act of 2018 (LoBiondo Act).

ORGANIZATION

The FMC is composed of five Commissioners nominated by the President and confirmed by the Senate, each serving a staggered five-year term. The Commission is a bipartisan body; no more than three members of the Commission may be of the same political party. One Commissioner, designated by the President, serves as the Chairman, Chief Executive, and Chief Administrative Officer of the Commission.

The Commission's staff is mainly comprised of economists, attorneys, and experts in ocean transportation, and is located at its Washington, D.C. headquarters. The Commission also maintains a presence in six major port locations nationwide, staffed by Area Representatives (ARs). In addition to the Commissioners' offices, the FMC is organized into ten bureaus and offices:

Bureau of Certification and Licensing (BCL) protects the public from financial harm through its OTI licensing, registration, and surety bonding programs. BCL also protects the public by requiring passenger vessel operators (PVOs) to maintain adequate financial coverage to reimburse cruise cancellations or to cover liability in the event of death or injury at sea.

Bureau of Enforcement (BOE) is the prosecutorial arm of the Commission. Bureau attorneys serve as trial counsel in formal proceedings and protect the shipping public by working closely with the Commission's ARs in investigations of potential violations of the Shipping Act and Commission regulations. BOE negotiates settlements and informal compromises of civil penalties and may act as investigative officers in formal fact-finding investigations.

Bureau of Trade Analysis (BTA) analyzes and monitors the concerted activities of vesseloperating common carriers (VOCCs or carriers) and MTOs to detect and guard against

Office of the Administrative Law Judges (OALI) presides over administrative hearings and independently resolves cases involving alleged violations of the Shipping Act of 1984 initiated by private parties or by the Commission. Through trial hearings and the issuance of decisions, the OALI ensures that the rights of all parties are preserved.

Office of Consumer Affairs and Dispute Resolution Services (CADRS) provides assistance to shippers, OTIs, cruise operators and passengers, truckers, MTOs, and carriers by providing alternative dispute resolution (ADR) services, ombuds assistance, mediation, and facilitation to resolve disputes involving cargo shipments, household goods shipments, and cruises.

Office of Equal Employment Opportunity (OEEO) advises and assists the Commission in carrying out its responsibilities relative to Titles VI and VII of the Civil Rights Act of 1964 (as amended), other laws, executive orders, and regulatory guidelines implementing affirmative employment; and the processing of EEO complaints.

Office of the Inspector General (OIG) is an independent oversight office created within the FMC by the Inspector General Act of 1978 (as amended) to conduct and supervise audits, inspections, and investigations relating to the FMC's programs; to detect and prevent waste, fraud, and abuse; to promote economy, efficiency, and effectiveness; to keep the Chairman, Commissioners, and Congress fully informed of serious problems and deficiencies and recommend corrective actions; and, as appropriate, to report violations of law to the U.S. Attorney General.

Office of the General Counsel (OGC) provides sound and timely legal services to the Commission and staff as it fulfills responsibilities, including preparing final decisions, orders, and regulations for Commission approval and issuance; represents the Commission in litigation before the courts; provides technical and policy assistance to other government agencies engaged in international negotiations or discussions on shipping matters; and provided legal opinions to the Commission, its staff, and the general public in appropriate instances. OGC also oversees the Commission's international affairs activities. The General Counsel is the Commission's Chief Legal Officer.

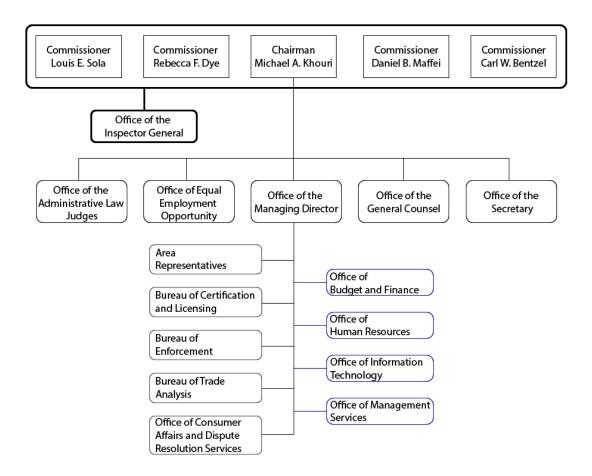
Office of the Managing Director (OMD) implements the administrative directives of the Chairman; the management and coordination of Commission program offices and bureaus; and oversees the agency's ARs. OMD has direct oversight of the administrative offices of the Commission, which include the Offices of Budget and Finance (OBF), Human Resources (OHR), Information Technology (OIT), and Management Services (OMS). The Managing Director is the FMC's Chief Financial and Chief Operating Officer.

Office of the Secretary (OS) serves as the office through which all filings are made in Commission proceedings, notices of proceedings are given, and from which all official

actions are issued by the Commission. OS prepares and maintains agenda matters and actions taken by the Commission; maintains official files and records of formal proceedings; ensures compliance with the Freedom of Information, Government in the Sunshine, and Privacy Acts; responds to information requests from the public; issues publications and authenticates instruments and documents of the Commission; maintains a public reference/law library and a docket library; and oversees the organization and content of the Commission's website.



Federal Maritime Commission Organization Chart*



^{*}This is the current organization chart for the Commission, depicting a Congressionally-authorized realignment of the Office of Consumer Affairs and Dispute Resolution Services under the Managing Director, approved April 27, 2018. Counterpart changes in 46 C.F.R. Part 501 are currently pending publication.

REGULATORY RESPONSIBILITY AND OVERSIGHT

The FMC ensures a competitive and reliable ocean transportation supply system by:

- Reviewing and monitoring agreements among and between carriers and among and between MTOs serving the U.S. foreign oceanborne trades to ensure that they do not cause unreasonable increases in transportation costs or decreases in transportation services;
- Maintaining and reviewing confidentially filed service contracts to guard against detrimental effects to shipping;
- Providing a forum for exporters, importers, and other members of the shipping public to obtain relief from ocean shipping practices or disputes that impede the flow of commerce;
- Ensuring common carriers' tariff rates and charges are published in private, automated tariff systems and publicly available;
- Acting to address unfavorable conditions caused by foreign government or foreign business practices in U.S. foreign shipping trades; and
- Monitoring rates, charges, and rules of government-owned or -controlled carriers to ensure they are just and reasonable.

The FMC protects the public from financial harm and contributes to the integrity and security of the Nation's import and export supply chains and ocean transportation system. FMC activities include:

- Licensing and registering NVOCCs, and licensing U.S.-based freight forwarders, collectively
- Administering and enforcing a surety bond program to ensure payment of judgments for damages by OTIs;
- Investigating and prosecuting violations of the Shipping Act and related statutes;
- Helping resolve disputes involving the shipment of goods or the carriage of passengers;
- Adjudicating private party complaints alleging Shipping Act violations;
- Ensuring that passenger vessel operators maintain proper financial coverage to reimburse cruise passengers in the event their cruise is cancelled or to cover liability in the event of death or injury at sea; and
- Registering and annually verifying VOCC status of ocean common carriers operating in U.S. trades.

ALLIANCE, VESSEL SHARING, AND MARINE TERMINAL OPERATOR AGREEMENTS

The FMC monitors key trade lanes and reviews and analyzes the competitive impact of agreements with particular emphasis on issues concerning carrier consolidation, adequate vessel capacity, and equipment availability. Worldwide economic conditions continue to drive changes among ocean carriers and MTOs, resulting in more complex or novel agreements filed with the Commission.

FY 2020 saw a reduced number of agreement filings, likely as a result of the impact of the COVID-19 pandemic on the global economy. We note, however, that carriers and marine terminal operators continue to explore novel areas for cooperation through agreement filings at the Commission. For example, the Commission analyzed the impact of cooperation in the adoption of blockchain technologies in the shipping industry under two separate agreements: The TradeLens Agreement and The Global Shipping Business Network Agreement.

The Commission continues to review all agreements on file on an ongoing basis in an effort to identify obsolete and inactive agreements that remain on file at the Commission, and to ensure that all agreements are being appropriately monitored, given current competitive conditions in the ocean transportation industry. This also ensures that the library of agreements on file is an accurate representation of current areas of cooperation under the authority of the Shipping Act.

The Commission also evaluated new agreements under the provisions of the Frank LoBiondo Coast Guard Authorization Act, Pub. L. No. 115-282, regarding joint procurement by carriers of certain covered services. All current agreements that contain authorities that could allow joint purchasing of covered services have been identified and notified of the requirement that they inform the Commission of any such purchases. During FY 2021, the Commission intends to follow up with these agreements, as necessary, and refine the ways in which the LoBiondo Act should be applied to BTA's agreement review process.

As the industry responds to trade conditions and economic developments, the FMC will continue to analyze agreements for anti-competitive behavior and address unreasonable practices as necessary.

LICENSING PROCESS

The Commission continued to streamline its OTI licensing processes, resulting in a reduction in the time to process applications and render a decision, supporting the Commission's goal of completing 75 percent of all OTI license applications within 60 days. The Commission exceeded its 75 percent target, completing 85 percent of all OTI license applications within 60 days for the third year in a row.

In Docket No. 18-11, the Commission proposed changes to the FMC's requirements pertaining to ocean transportation intermediaries, involving adjustments to the application and renewal procedures for licenses and registrations, and changes to the form, type, and timing of information required to be submitted to the Commission. The Commission issued a final rule on November 15, 2019, adopting all but one of the proposed changes.

In Docket No. 19-04, the Commission issued a final rule on January 31, 2020, modifying the hearing procedures governing the denial, revocation, or suspension of OTI licenses. The revised hearing procedures align more with other Commission hearing procedures, ensure a more streamlined process, and fulfill the need for more detailed procedural requirements for involved licensees.

PORT DEMURRAGE, DETENTION, AND FREE TIME PRACTICES

In March 2018, based in part on a petition filed by importers, exporters, freight forwarders, and truckers, the Commission initiated Fact Finding Investigation No. 28 to investigate port demurrage, detention, and free time practices. Commissioner Rebecca F. Dye was appointed as the Fact Finding Officer. After extensive investigation, Commissioner Dye recommended that the Commission: (1) issue an interpretive rule clarifying how the Commission will assess the reasonableness of detention and demurrage practices; (2) establish a Shipper Advisory Board; and (3) continue to support the Supply Chain Innovation Team working to address chassis availability issues in Memphis, Tennessee. The Commission approved the Fact Finding Officer's recommendations.

 On September 13, 2019, the Commission initiated a related rulemaking, <u>Docket No. 19-05</u>, Interpretive Rule on Detention and Demurrage Under the Shipping Act, seeking public comment on its interpretation of the Shipping Act prohibition. Over one hundred comments on the proposed interpretive rule were received, and, on May 18, 2020, the Commission published a

• On October 7, 2020 the FMC issued a Notice of Inquiry, <u>Docket No. 20-16</u>, <u>Vessel-Operating Common Carrier Definition and Application of the Term "Merchant" in Bills Of Lading</u>, to examine allegations that VOCCs may be attempting to hold companies financially responsible for transportation services that they did not contract for and may not legally be required to pay. Comments filed in the Commission's earlier proceeding, Docket No. 19-05, raised concerns about the billing practices of ocean carriers. Allegations were made that VOCCs have expansively defined "merchant" in their respective bills of lading to include persons or entities with no beneficial interest in the cargo and who had not consented to be bound by the terms of the underlying bill of lading.

INTERNATIONAL AFFAIRS

The Commission initiated a formal investigation into whether proposed Canadian ballast water regulations create unfavorable conditions on U.S. shipping. This action was the subject of a petition by the Lake Carriers' Association (LCA) and the investigation is being conducted pursuant to Section 19(1)(b) of the Merchant Marine Act, 1920 (1920 Act), which gives the Commission the authority to take regulatory or other corrective actions.

LCA contends that the proposed regulations are not mandated by the International Maritime Organization treaty, that compliance with the Canadian performance standard would be cost prohibitive for its members, and that the proposed regulations are intended to drive U.S. operators from the cross-lakes trade. The Commission found that the petition met the threshold requirements for consideration and voted on May 20, 2020, to accept the petition. An investigation is being conducted by the Commission's designated Investigative Officer under Docket No. 20-10, Lakes Trade.

SECURITY INITIATIVES AND CROSS-AGENCY COOPERATION

The FMC is active in security initiatives related to U.S. ocean commerce and coordinates the use of available database systems with other agencies engaged in homeland security to improve identification of entities providing and using maritime transportation services. To facilitate these activities, the FMC executed a Memorandum of Understanding (MOU) with the U.S. Customs and Border Protection (CBP), U.S. Department of Homeland Security, to provide FMC staff access to existing CBP systems and services, such as CBP's Automated Commercial Environment (ACE). The FMC also has an active Inter-Agency Agreement (IAA) with the Census Bureau, U.S. Department of Commerce, for access to the Census' Automated Export System (AES) database. A new MOU with the U.S. Coast Guard was executed in 2020. These relationships and agreements allow the FMC to access confidential U.S. export shipment data to accomplish its mission and to protect the Nation's security interests. The Commission also supports the Nation's economic and security interests by partnering with the National Intellectual Property Rights Coordination Center (IPR Center), a U.S. Department of Homeland Security-led partnership of 25 federal and international agencies targeting intellectual property- and trade-related crimes. This partnership has resulted in coordinated enforcement efforts to address international criminal activity.

ENFORCEMENT, DISPUTE RESOLUTION, AND PUBLIC INFORMATION

The Commission closely monitors and engages with industry representatives concerning the everincreasing pressure of industry consolidation and port congestion, and its impact on U.S. exporters and their need for efficient ocean transportation to reach foreign markets. The FMC will continue to monitor agreements, service contracts, and tariffs in key trades as barometers of market cycles and shifts in the balance of supply and demand; as well as expand and promote its compliance-focused program to monitor and audit carrier, NVOCC, and ocean freight forwarder operations.

The Commission's statutory and regulatory mandate is designed to protect the shipping public and ensure industry adherence to U.S. shipping laws. On October 9, 2019, the Commission published a direct final rule to revise its enforcement procedures, <u>Docket No. 19-07</u>, <u>Delegations to Bureau of</u> Enforcement and Enforcement Procedures - Direct Final Rule; Request For Comments. The revised procedures include: (1) providing notice to the subjects of investigations that the Commission's Bureau of Enforcement intends to recommend that the Commission initiate enforcement proceedings and allowing them an opportunity to respond; (2) requiring Commission approval before formal or informal enforcement action is undertaken; and (3) requiring Commission approval of any proposed compromise agreements.

The Commission provides information in many forms to educate regulated entities, stakeholders, and the public about resources, remedies, and regulatory requirements. The Commission's website offers brochures, how-to guides, forms and applications, reference libraries, news releases, information on investigations, and advice on topics such as FMC regulations, OTI licensing, household goods moves, and use of ADR services to assist parties with resolving cruise- and cargo-related disputes.

The Commission's CADRS office receives time-sensitive requests for assistance from shippers and carriers. Area Representatives, strategically located near six major maritime ports, operate as the Commission's front line for questions and issues facing the industry. The Commission's Office of the Secretary frequently updates the FMC's website and social media, providing time-sensitive notifications and important information to the public. The FMC also responds to requests for information from the press and the public, delivering key information directly to potentially affected shippers and consumers.

The FMC assists with industry-driven solutions to ocean shipping issues. For example, the Commission regularly provides outreach and education to the shipping industry, stakeholders, and other government entities on the statutes it implements. Commissioners and staff address industry and stakeholder groups as speakers and panelists to provide information on the latest issues related to Commission activities and international commerce.

MISSION CHALLENGES

The Commission constantly monitors the issues and challenges facing the United States' ocean transportation system and its stakeholders, and focuses its efforts to foster the Nation's international trade and economic growth. Strategic goals are accomplished by continuing to improve staff efficiency and closely manage resources to enforce the Commission's governing statutes and regulations to protect the shipping public.

As financial resources permit, the FMC will continue to prioritize investments needed in information technology (IT) to improve information security, efficiency, and greater public access, while reducing costs. These planned IT improvements are critical to restraining future personnel growth and

permitting options for the FMC to reallocate existing personnel to the strategic program needs of the future, consistent with OMB Memorandum M-17-22, *Reforming the Federal Government and Reducing the Federal Workforce*.

REGULATORY REVIEW

As economic conditions alter the state of our trades, FMC regulations are revised to respond to new circumstances. With the goal of eliminating or reforming outdated regulations, the Commission designated its Managing Director as the Regulatory Reform Officer, who leads an internal team to identify regulations that have become less relevant or are unduly burdensome. The *Commission's Plan for Regulatory Reform of Existing FMC Rules* (Regulatory Reform Plan), outlines the FMC's plan to identify regulations that may be suitable for reform or elimination, and established a schedule to consider further review and action on each identified regulation. The Regulatory Reform Plan's list of administrative and regulatory provisions, that when amended or eliminated, will make it easier and less costly for companies to do business, while permitting the FMC to maintain competition and integrity for America's ocean supply chain. The FMC is also looking to expand recently granted COVID-19-related relief in service contract filing requirements to allow the industry to quickly respond to changing conditions, and to provide limited and temporary relief to small U.S. passenger vessel operators whose operations and business were disrupted by the response to COVID-19, provided that the applicants meet key conditions.

The Commission issued a notice of proposed rulemaking on October 9, 2019, to revise its regulations to reflect the statutory changes in the Frank LoBiondo Coast Guard Authorization Act of 2018, Public Law 115-282 (LoBiondo Act). The Commission published a final rule on February 20, 2020. The more significant changes adopted by the final rule included: (1) revising the regulations governing Commission meetings to include provisions on "nonpublic collaborative discussions," a new type of meeting established by the LoBiondo Act that is not open to public observation; (2) revising the regulations governing ocean transportation intermediary licensing and financial responsibility to reflect changes to the types of activities that require a license; and (3) revising the regulations to reflect the statutory change making confidential any comments on filed ocean common carrier and marine terminal operator agreements.

PROGRAM PERFORMANCE OVERVIEW

The Commission provides a performance plan to Congress, pursuant to the Government Performance and Results Act (GPRA). The FMC's <u>Strategic Plan for Fiscal Years 2018-2022</u> (Strategic Plan) is posted on its website. The FY 2020 Annual Performance Report is presented in Part Two of this Report.

ACHIEVING STRATEGIC GOAL RESULTS

The Commission's Strategic Plan provides the foundation for planning and budgeting activities. The plan sets goals and objectives for each fiscal year, and contains targets and measures linked to objectives via strategies. These objectives, strategies, targets, and measures drive the agency's budgetary process. Funding and Full-Time Equivalent (FTE) staffing levels are integrated into the Commission's performance budget planning document by strategic goal to clearly identify the budgetary and staff resources committed to the performance of each goal. During FY 2020, the Commission met or exceeded all of its performance targets.

STRATEGIC MANAGEMENT OF HUMAN CAPITAL

In 2020, the FMC continued to implement the strategic goals, objectives, and strategies outlined in its 2012-2017 Human Capital Plan. The Commission's Human Capital Plan was developed under the Office of Personnel Management's (OPM) Human Capital Assessment and Accountability Framework and provides for recruiting and retaining a talented workforce and appropriately managing succession in the Commission's relatively small workforce. Currently, the FMC is working to develop a Human Capital Operating Plan (HCOP) incorporating succession planning and a greater focus on career development opportunities.

During 2020, the FMC responded to a global pandemic by successfully shifting into a virtual environment, expediting the automation of processes and procedures. The Office of Human Resources was able to virtually onboard all new hires and complete hiring actions remotely. As a result, the Commission was able to quickly backfill vacancies to remain fully operational.

Consistent with OMB's April 17, 2017, guidance, Comprehensive Plan for Reforming the Federal Government and Reducing the Federal Civilian Workforce, the Commission finalized work on all objectives laid out in its 5-year Agency Reform and Long-Term Workforce Plan FY 2018-2022 and completed all goals ahead of deadlines, including:

- reducing a total of 9 SES and supervisory positions;
- realigning and combining functions within the Commission; and
- continuing to emphasize the achievement of operational efficiencies and improvement of customer service through automation projects.

Strong leadership remains a critical asset. The Commission continues to engage in succession management and projecting its future needs. During 2020, the FMC's Office of the Inspector General completed an audit survey of the agency's succession planning process, finding the agency has implemented succession planning best practices and continues to identify trends for succession planning purposes.

To support succession management, the FMC continued offering leadership opportunities under the agency's Leadership Development Program, and realigned and combined functions across the Commission to allow for greater career development opportunities. Staff are being trained and developed to assume greater levels of responsibility, and to allow the agency to retain talented and knowledgeable leadership to meet the challenges of the future. Continuous training and development in leadership competencies will prepare the next generation of leaders at the Commission.

COMPETITIVE SOURCING

The FMC submitted its FY 2020 Federal Activities Inventory Reform Act (FAIR Act) inventory to OMB in August 2020. The inventory identified 73 of the agency's 128 authorized FTEs as commercial activity FTEs. No challenges to its commercial inventories have ever been received.

IMPROVED FINANCIAL PERFORMANCE

The FMC received an unmodified ("clean") opinion on its FY 2020 financial statements and will continue efforts to improve operations and achieve unmodified audit opinions in the future.

EXPANDED E-GOVERNMENT

The FMC worked diligently to provide the public with exceptional customer service during the COVID-19 pandemic. In FY 2020, the Commission undertook two Fact Findings and related rulemaking activities, and the website was updated to assist users in finding this information easily. Commission news, documents, and events continued to be posted in a timely fashion under maximum telework flexibility. The Commission's website and social media are regularly updated, providing important information to the public.

The Commission continued its multi-year enhancement of IT systems to bring efficiencies and process improvements across the agency, and for its public facing web applications. The Commission's Information Technology Strategic Plan covering FY 2018-2022 (IT Strategic Plan) delivers cost efficiencies and fiscal responsibility while planning and managing technology solutions and resource allocations for ongoing and future needs. The IT Strategic Plan leverages digital transformation and initiatives for continuous improvement of customer services and identifies several overarching challenges including: consolidation and upgrade of legacy applications and infrastructure with relevant technologies; implementation of automation to streamline workflow processes and improve efficiency; and integration of security standards and frameworks to protect from cybersecurity risks all agency-owned/issued assets and commercially sensitive data.

The Commission continues to work with the U.S. Department of Homeland Security (DHS) in provisioning technology infrastructure to comply with FEDRAMP and DHS continuous monitoring requirements for network security. Internal security tools have been deployed to effectively monitor and address network operations, including file integrity; password sufficiency; and probing for open ports and other externally visible points of attack.

CORONAVIRUS (COVID-19) IMPACT AND ACTIONS

The novel SARS-CoV-2 virus that causes the COVID-19 disease reached pandemic level in March 2020 and significantly disrupted the global shipping industry and the cruise industry. Although headquarters and area representative offices remain open, the Commission established maximum telework flexibility for all staff to work remotely, utilizing the IT systems developed and deployed as part of its multi-year modernization efforts. The Commission will continue to be responsive to changes in industry conditions and needs during and after the pandemic.

Consistent with the Administration's response to the negative impacts to the U.S. economy caused by the COVID-19 pandemic and OMB M-20-25 guidance, Implementation of Executive Order 13924, Regulatory Relief to Support Economic Recovery, the FMC aggressively responded by taking quick and meaningful action to help the shipping industry and the American economy in recovery. Work on the below listed FY 2020 actions will continue into FY 2021.

Providing Industry Regulatory Relief: The FMC granted a temporary exemption from Certain Service Contract Requirements Action to temporarily (through December 31, 2020) allow carrier parties to file original service contracts with their shippers up to 30 days after the contract takes effect. The 30day relief is being reviewed by Commission staff as suitable for permanent action, as it would provide for the consistent treatment of initial service contracts and amendments and provide continued flexibility for carriers while retaining filing and FMC oversight of service contracts. In making its decision on permanent action, the Commission will carefully weigh the regulatory burden on

regulated entities and the need for the FMC to carry out its mission and statutory oversight of service contracts.

Addressing Supply Chain Challenges: The COVID-19 pandemic has highlighted the economic urgency of responsive port and terminal operations to the effectiveness of the United States' international freight delivery system. Given the Commission's mandate to ensure an efficient and reliable transportation system for ocean commerce, the Commission has a clear and compelling responsibility to actively respond to current challenges impacting the global supply chain and the American economy. On March 31, 2020, the Commission initiated Fact Finding 29, International Ocean Transportation Supply Chain Engagement. This ongoing Fact Finding convened supply chain innovation teams to address port and terminal operational challenges in the wake of the COVID-19 pandemic and will make industry recommendations as warranted.

Addressing Cruise Industry Challenges: COVID-19 has also severely impacted the cruise industry. On March 14, 2020, the Centers for Disease Control and Prevention (CDC) issued a No Sail Order and Suspension of Further Embarkation causing all but the smallest PVOs to cease all operations, which has been extended through September 2020. Consequently, questions concerning future travel and passengers' ability to obtain refunds of monies remitted for transportation disrupted by COVID-19 are legion. On April 30, 2020, the Commission initiated Fact Finding 30, COVID-19 Impact on Cruise Industry, to engage industry stakeholders, including PVOs, passengers, and MTOs, to identify commercial solutions to COVID-19-related issues that interfere with the operation of the cruise industry.

On July 23, 2020, the Commission adopted a proposal put forward by the Fact Finding Officer providing limited and temporary relief to small U.S. passenger vessel operators whose operations and business have been disrupted by the response to COVID-19. Small passenger vessel operators may now qualify for alternative forms of evidence of financial responsibility, provided applicants meet key conditions. The relief will remain in effect until April 1, 2021. Fact Finding efforts will continue during the pandemic and recovery to assist with identifying commercial solutions to COVID-19-related issues that interfere with the operation of the cruise industry.

FINANCIAL PERFORMANCE OVERVIEW

The FMC's financial condition as of September 30, 2020, is sound, and internal controls are in place to ensure that funds are used efficiently and effectively, and that its budget authority is not exceeded. The FMC's accounting services provider, the Bureau of the Fiscal Service (BFS), prepared the financial statements as required by the Accountability of Tax Dollars Act of 2002. They have been prepared from, and are fully supported by, the books and records of the FMC in accordance with Federal Generally Accepted Accounting Principles (GAAP), standards approved by the Federal Accounting Standards Advisory Board (FASAB), and OMB Circular A-136, Financial Reporting Requirements.

The principal financial statements provided in this document are prepared to report the financial position and results of the operations of the FMC, pursuant to the requirements of 31 U.S.C. § 3515(b). Reports used to monitor and control budgetary resources are prepared from the same books and records.

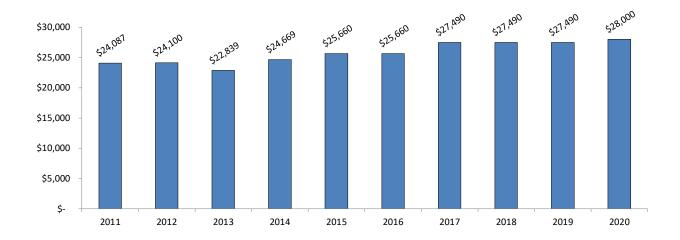
SOURCE OF FUNDS

The FMC has single-source funding, Salaries and Expenses, funded by an annual appropriation available for commitments and obligations incurred during the fiscal year in which the authority was granted. Congress approved FY 2020 appropriations for the FMC in the amount of \$28,000,000 through P.L. 116-94, this is an increase of \$510,000 over the FY 2019 final appropriation level. Additionally, the Commission had reimbursable budget authority of \$89,179 for work performed by one FMC employee at another government agency.

The FMC collects remittances for user fees and penalties; however, it is not authorized to offset any of its budget authority by using these funds. Collections are deposited directly into the Treasury General Fund. This information is captured in the Statement of Custodial Activity found in the Financial Information section of this report.

APPROPRIATION HISTORY

Appropriations History Fiscal Years 2011-2020 (\$000)

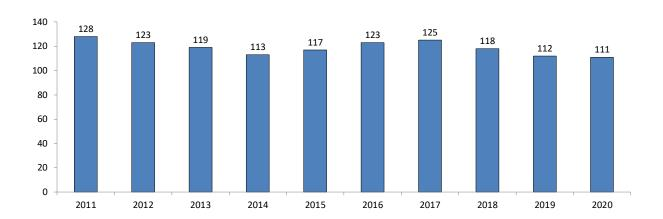


Full-time Equivalent History

The FMC's FTE level is largely driven by its annual appropriation level. The FMC currently has on board its full complement of five statutorily authorized Commissioners.

The continued pace of retirements and separations in FY 2020 resulted in a lower than anticipated FTE level, at 111.0 FTEs, with 114 employees on board at fiscal year's end. The Commission endeavors to develop the appropriate mix of staffing and other available resources to ensure effective accomplishment of its mission.

Full-Time Equivalent History Fiscal Years 2011-2020



USES OF FUNDS

During FY 2020, obligations against the FMC's appropriation totaled \$27.4 million representing 97.9 percent of the appropriation. Salaries and benefits are the single largest expense category at \$19.3 million, or 68.8 percent of total budget. The second largest category, rent and building security services, is approximately \$4.2 million, or 15.1 percent of the total budget. Other administrative expenses equal 14.0 percent. The unexpended balance of \$0.59 million, or 2.1 percent of the total budget, will be retained for allocation to legitimate increases to existing FY 2020 obligations.

AUDIT RESULTS

The FMC again received an unmodified ("clean") opinion on its FY 2020 financial statements from the auditing firm of Dembo Jones, P.C., under contract through the FMC's OIG. Comparative statements may be found in the Financial Information section of this report.

FINANCIAL STATEMENT HIGHLIGHTS

The financial statements were prepared to report the financial position and results of operations of the Commission pursuant to the requirements of 31 U.S.C. § 3515(b). The statements were prepared from the books and records of the Commission in accordance with the formats prescribed by OMB.

The FMC's financial statements summarize the financial position and financial activity of the agency. The financial statements, footnotes, and the remainder of the required supplementary information appear in their entirety in the Financial Information section of this report. A brief analysis of the principal statements follows.

SUMMARY OF ASSETS

The FMC's assets were \$8,344,901 as of September 30, 2020. This represents an increase from FY 2019 of \$1,042,281. The FMC's assets reported in the balance sheet are summarized in the table below.

Summary of Assets as of September 30, 2020					
2020 2019					
Fund Balance with Treasury	\$8,239,096	\$7,250,803			
Accounts Receivable	\$85,609	\$8,708			
Capital Assets	\$5,612	\$43,109			
Other	\$14,584	\$0			
Total Assets	\$7,302,620				

The Fund Balance with Treasury of \$8,239,096 represents the FMC's largest asset and comprises 98.7 percent of the agency's total assets. The Fund Balance with Treasury is comprised only of annual appropriations maintained by the Department of the Treasury to address current liabilities.

Accounts Receivable as of September 30, 2020, was \$85,609 for outstanding receivables billed to both Federal and non-Federal entities. This accounts for 1.0 percent of the FMC's assets.

Capital Assets, also known as Property, Equipment and Software, accounts for 0.1 percent of the FMC's total assets as of September 30, 2020. The net value of \$5,612 accounts for the depreciation of all assets and represents the current book value of those assets.

SUMMARY OF LIABILITIES

The FMC's liabilities totaled \$4,080,123 as of September 30, 2020, an increase of \$1,506,582 from FY 2019. The majority of the increase is due to accrued liabilities and accounts payable.

The FMC's Accounts Payable as of September 30, 2020, was \$1,230,801. This represents the funds owed for goods and services received from vendors. The

Summary of Liabilities as of September 30, 2020					
2020 2019					
Accounts Payable	\$1,230,801	\$287,503			
Payroll Taxes	\$298,355	\$168,237			
Federal Employee Benefits	\$0	\$2,022			
Custodial Liabilities	\$0	\$0			
Accrued Liabilities	\$2,550,967	\$2,115,779			
Total Liabilities	\$4,080,123	\$2,573,541			

accrued liabilities of \$2,550,967 represent future costs, such as accrued annual and sick leave balances and workman's compensation that are not covered by current budgetary resources. Accumulated leave costs are recognized as they are taken, and Workman's Compensation costs are recognized as they are paid out.

ANALYSIS OF CHANGES IN NET POSITION SUMMARY

The Changes in Net Position Summary is a summary of two factors, Unexpended Appropriations and Cumulative Results of Operations. The total net position for FY 2020 is the result of a \$464,301 decrease from FY 2019.

Changes in Net Position Summary as of September 30, 2020				
2020 2019				
Unexpended Appropriations	\$5,858,992	\$6,130,844		
Cumulative Results of Operations	(\$1,594,214)	(\$1,401,765)		
Total Changes in Net Position	\$4,264,778	\$4,729,079		

Unexpended Appropriations represent the amount of unobligated and unexpended budget authority for the 5-year period ending on September 30, 2020. Unobligated balances are the amount of appropriations or

other authority remaining after deducting the cumulative obligations from the amount available for obligation for the same period. The Cumulative Results of Operations (the cumulative excess of financing resources over expenses) is the net result of FMC's operations for all active fiscal years.

ANALYSIS OF NET COST SUMMARY

The analysis of Net Cost Summary presents the net cost of FMC's Programs as identified in the Annual

Report. The agency's two programs are Operational and Administrative and Office of the Inspector General. The Statement of Net Costs shows the net cost of operations for the agency as a whole and its sub-organizations

Net Cost Summary as of September 30, 2020				
	2020	2019		
Operational and Administrative	\$28,680,366	\$27,519,442		
Office of Inspector General	\$580,585	\$372,938		
Total Net Cost	\$29,260,951	\$27,892,380		

and/or programs. Net Costs compared to Budgetary Resources can be found in the Financial Information section of this report. This table reflects costs attributable to all active fiscal years (2016-2020).

ANALYSIS OF THE STATEMENT OF BUDGETARY RESOURCES

Statement of Budgetary Resources as of September 30, 2020				
	2020	2019		
Incurred	\$27,584,164	\$27,339,179		
Unobligated Balance Unavailable	\$1,441,898	\$1,016,510		
Unobligated Balance Available	\$588,559	\$344,043		
Total Budgetary Resources	\$29,614,621	\$28,699,732		

The Statement of Budgetary Resources (SBR) shows the source of the agency's budgetary resources, the status of those resources at the end of the reporting period, and the relationship between the two. Total budgetary resources

should equal the status of budgetary resources at all times. A more detailed SBR can be found in the Financial Information section of this report. During FY 2020, the FMC had a total of \$29,614,621 available, representing an increase of \$914,889 from FY 2019 in budgetary resources. The budgetary resources represent financial activity during the accounting period for the five active fiscal years (2016-2020).

ANALYSIS OF SYSTEMS, CONTROLS, AND LEGAL COMPLIANCE

The Commission's internal controls are fundamental to the systems and processes used to manage its operations and achieve its strategic goals. The Chairman's Statement of Assurance in the following section notes that there are no material weaknesses or instances of nonconformance to report for FY 2020.

Additionally, in line with the requirements of OMB Circular A-123, Management's Responsibility for Enterprise Risk Management and Internal Control, the Commission's Enterprise Risk Management Committee identifies, measures, and assesses risk points across the agency. The Committee's risk profile is used in conjunction with existing internal controls to improve the Commission's accountability and effectiveness.

MANAGEMENT ASSURANCES

The Federal Managers' Financial Integrity Act (FMFIA or Act) mandates that agencies establish controls that reasonably ensure that:

- obligations and costs comply with applicable laws;
- assets are safeguarded against waste, loss, unauthorized use, or misappropriation; and
- revenues and expenditures are properly recorded and accounted for.

This Act encompasses program, operational, and administrative areas, as well as accounting and financial management. The FMFIA requires that the Chairman provide an assurance statement of the adequacy of management controls and conformance of financial systems with Government-wide standards, that the Commission's managers are held accountable for efficient and effective performance of their duties in compliance with applicable laws and regulations, and for maintenance of the integrity of their activities through the use of controls.

Chairman Khouri has provided his annual assurance statement in this report based on various sources, including knowledge of the daily operation of Commission programs and activities, regular discussions with the Managing Director and the Directors of the Offices of Budget and Finance and Management Services, audits of the financial statements, and implementation of the Commission's Strategic Plan. Additionally, the Chairman meets regularly with the Commission's Senior Management Team and receives regularly scheduled reports from the FMC's Inspector General and OEEO Director.

Any deficiencies identified in management control would be addressed at the Commission's highest management levels. For example, corrective actions for significant deficiencies identified in the IT area would be overseen directly by the agency's Chief Information Officer (CIO).

During the fiscal year, the IG identified no significant deficiencies and there were no significant management decisions made on which the IG disagreed. During FY 2020, management and the OIG reached agreement on all OIG audit recommendations. Management resolved or worked to address a number of recommendations from the OIG's audits and reviews, and will work to address remaining open recommendations during FY 2021.

DEBT COLLECTION IMPROVEMENT ACT OF 1996

The Debt Collection Improvement Act (DCI) enhances the ability of the government to service and collect debts, as it centralized the collection of non-tax delinquent debt owed to the government.

Federal agencies are required to refer delinquent accounts in excess of 180 days to Treasury for collection. Collection of the Commission's delinquent debts is conducted by the Bureau of the Fiscal Service through the Cross-Servicing Program and Treasury Offset Program, where the names and taxpayer identification numbers (TIN) of the delinquent entities are matched against the TINs of recipients of government payments. The balance owed to the government is deducted or offset from the payment to the entity to satisfy the debt. The goal is to minimize the amount of delinquent debt owed to the government. During FY 2020, the FMC effectively managed debt collection in accordance with the DCI and delinquent accounts were timely submitted to Treasury.

DIGITAL ACCOUNTABILITY AND TRANSPARENCY ACT OF 2014 (DATA ACT)

The DATA Act, an amendment to the Federal Funding Accountability and Transparency Act of 2006 (Public Law No. 109-282), required the establishment of government-wide data standards for spending information that agencies report to Treasury, OMB, and the General Services Administration (GSA). The Commission began reporting standardized spending information on May 9, 2017. Additionally, the DATA Act required Treasury and OMB to publish standardized spending information for free access and download on the government's USASpending.gov website beginning on May 9, 2018.

The Commission uses the infrastructure and financial system maintained by its Federal Shared Service Provider, the Administrative Resource Center (ARC), Bureau of the Fiscal Service. The Commission continued to work closely with ARC during the fiscal year to ensure that it was on target with DATA Act requirements.

Fiscal Year 2020 was the third year of DATA Act implementation. Working with our financial services provider, the FMC complied with all requirements and timely submitted all DATA Act certifications. The OIG completed its second required audit of the Commission's compliance with the DATA Act in November 2019, and made several recommendations for enhancing policies and procedures already in place. These recommendations have been incorporated into the Commission's Data Quality Plan and will be reviewed by the OIG during the next required audit, which will begin in early 2021.

PROMPT PAYMENT ACT OF 1982

The Prompt Payment Act requires agencies to make timely payments to vendors for supplies and services, to pay interest penalties when payments are made after the due date, and to take cash discounts when they are economically justified. In FY 2020, the FMC maintained a 97.6 percent ontime payment rate.

In FY 2020, the FMC paid \$141 in interest payments as a result of 10 late payments. The FMC will work towards achieving 100 percent on-time vendor payments in future years.

PERFORMANCE MEASURE SUMMARY

The Commission does not have an in-house financial accounting system and does not receive a Performance Measure Summary from the Department of the Treasury. The agency acquires travel, procurement, accounting, and financial services from Treasury's BFS, and verifies and reconciles all financial statements and reports prior to submission.

INSPECTOR GENERAL ACT OF 1978, AS AMENDED IN 1988, AND THE INSPECTOR GENERAL REFORM **ACT OF 2008**

Section 5(b) of the Inspector General Act of 1978 requires agencies to report on final actions taken on OIG audit recommendations. Action was taken to close all audit recommendations during the year. No significant deficiencies or material weaknesses were identified during FY 2020.

Inspector General-Issued Audits, Reports, and Evaluations FY 2020								
A20-01: DATA Act Audit, 2019								
<u>Date Issued</u>	<u>Recommendations Issued</u>	Remediated in FY 2020						
November 2019	3	3*						
A20-02: Independent Auditors' Report of the FMC's FY 2019 Financial Statements								
<u>Date Issued</u>	<u>Recommendations Issued</u>	Remediated in FY 2020						
November 2019	0	N/A						
A20-02a: Management Letter on Administrative Control of Funds								
<u>Date Issued</u>	<u>Recommendations Issued</u>	Remediated in FY 2020						
November 2019	6	3						
A20-03: Audit of the FMC's Compliance with the Federal Information Security Management Act FY 2019								
<u>Date Issued</u>	<u>Recommendations Issued</u>	Remediated in FY 2020						
October 2019	3	3						
*Management believes that all 3 recommendations in Audit A20-01 have been remediated. OIG will follow up during the 2021 DATA Act Audit to verify and close out the recommendations								

TREASURY ASSURANCE STATEMENT – USA SPENDING RECONCILIATION

The FMC has implemented its plan to ensure data completeness and accuracy on www.USASpending.gov by using control totals with financial statement data and comparing samples of financial data to actual award documents. The prime Federal award financial data reported on www.USASpending.gov is correct at the reported percentage of accuracy, and the FMC has adequate internal controls over the underlying spending.

LIMITATIONS OF THE FINANCIAL STATEMENTS

The principal financial statements are prepared to report the financial position and results of operations of the Commission, pursuant to the requirements of 31 U.S.C. 3515(b). The statements are prepared from the books and records of the Commission in accordance with Federal GAAP and the formats prescribed by OMB. Reports used to monitor and control budgetary resources are prepared from the same books and records. The financial statements should be read with the understanding that they are for a component of the U.S. Government.

CHAIRMAN KHOURI'S STATEMENT OF ASSURANCE

The Federal Maritime Commission's managers establish and maintain effective internal control and financial management systems that meet the objectives of Sections 2 and 4 of the Federal Managers' Financial Integrity Act of 1982 (FMFIA). The Commission provides an unqualified statement of assurance that its internal controls support reliable financial reporting, effective and efficient programmatic operations, and compliance with applicable laws and regulations. The Commission's financial management systems meet the objectives of the FMFIA with no material weaknesses, and no instances of noncompliance.

The FMC conducted its annual assessment of internal control over programmatic operations in accordance with the Office of Management and Budget (OMB) Circular A-123, Management's Responsibility for Enterprise Risk Management and Internal Control (A-123) guidelines. Based on the results of this assessment, the Commission provides reasonable assurance that



its internal control over operations, reporting, and compliance were operating in compliance with applicable laws and guidance, and no material weaknesses were found as of September 30, 2020.

Additionally, the FMC conducted its assessment of the effectiveness of internal control over financial reporting, which includes safeguarding assets and compliance with applicable laws and regulations, in accordance with the requirements of Appendix A of A-123. Based on that evaluation, the FMC provides reasonable assurance that its internal control over financial reporting as of September 30, 2020 was operating effectively, and no material weaknesses were found in the design or operation of the internal control over financial reporting.

In accordance with guidance established in A-123, Appendix D, Compliance with the Federal Financial Management Improvement Act of 1996 (FFMIA), the CFO reviewed audit reports and other sources of information, and as of September 30, 2020, provides reasonable assurance that the FMC's financial systems substantially comply with Federal financial system requirements, applicable Federal accounting standards, and the U.S. Treasury standard general ledger at the transaction level, as required.

These assessments ensure effectiveness and efficiency of Commission operations, reliability of reporting for internal and external use, and compliance with applicable laws and regulations.

/s/

Michael A. Khouri Chairman November 16, 2020



PART TWO: ANNUAL PERFORMANCE REPORT

Fiscal Year 2020

ANNUAL PERFORMANCE REPORT

INTRODUCTION

The FMC's performance management system includes specific strategic goals, performance measures, and targets. The strategic goals represent the FMC's mission and reflect the overall outcomes and objectives the agency is working to achieve. This report describes progress towards performance targets in 2020 in furtherance of the Commission's mission to ensure a competitive and reliable international ocean transportation supply system that supports the U.S. economy and protects the public from unfair and deceptive practices. The FMC's current strategic goals and objectives are:

Strategic Goal 1: Maintain a Competitive and Reliable International Ocean Transportation Supply System.

 Ensure that actions under filed agreements do not result in unreasonable increases in transportation costs and/or unreasonable decreases in transportation services.

Strategic Goal 2: Protect the Public from Unlawful, Unfair and Deceptive Ocean **Transportation Practices.**

- Identify and take action to end unlawful, unfair, and deceptive practices.
- Prevent public harm through licensing and financial responsibility requirements.
- Enhance public awareness of agency resources, remedies, and regulatory requirements through education and outreach.
- Impartially resolve international shipping disputes through alternative dispute resolution and adjudication.

Eight performance measures in support of the Commission's strategic goals were quantitatively measured during the fiscal year. Despite initial adjustments made to some business processes in reaction to the COVID-19 pandemic and the change in the Commission's operating posture to maximum telework, the Commission met or exceeded all FY 2020 targets. Each measure, target, and actual result is reported in Table 1 below and includes a description of the data used to measure performance, and an explanation of the procedures in place to validate and ensure integrity of the reported result.

Table 2 below presents the Commission's five-year performance trend data. While one performance measure was not met in FY 2018 and FY 2019, the Commission met or exceeded its FY 2020 performance targets in all eight performance measures. The Commission's commitment to continuously improving and streamlining processes, and to enhance its focus on improving the critical processes being measured is evidenced in its year-over-year positive performance results.

The agency has forwarded its Performance and Accountability Report (inclusive of this Annual Performance Report) to the President, OMB Director, appropriate Congressional committees, and others as dictated by OMB Circular A-136, Revised. Additionally, this report has been placed on the FMC's public website to ensure that it is accessible to interested parties. All Commission employees have been advised to review this report.

Table 1: Summary of Performance Measure Results – FY 2020

Targeted performance compared to actual results

Targeted performance compared to actual results.		
Strategic Goal No. 1:		
Maintain a Competitive and Reliable International Ocean Transportation S	Supply Syster FY 2020	n. FY 2020
Performance Measure	Target	Actual
Measure: Percentage of FMC-filed agreements reviewed at Commission level which are modified through negotiation to mitigate anti-competitive effects. Validation: This outcome goal is measured using data derived from the eAgreements electronic filing system which identifies agreements requiring Commission level review. Each of those filings is then examined to determine whether any changes were made to the originally filed agreement that mitigated anticompetitive effects of the agreement. This measure is tracked on an ongoing basis.	52%	60%
Measure: Percentage of agreement monitoring reports reviewed within 30 days of receipt to detect actionable information including market distorting behavior. Validation: This outcome goal is measured using data contained in the eMonitoring system used for the electronic filing of agreement monitoring submissions. Performance is measured by comparing the file receipt date to the date that the filing was reviewed by staff analyst. The data is constantly under review and frequently updated.	67%	91%
Strategic Goal No. 2:	.: :	
Protect the public from unlawful, unfair and deceptive ocean transportat Performance Measure	FY 2020	FY 2020
Measure: Percentage of enforcement actions taken under the Shipping Act of 1984	Target	Actual
successfully resolved through favorable judgment, settlement, issuance of default judgment, or compliance letter or notice. Validation: This outcome goal is measured by examining enforcement case inventory and physically counting the number of cases resolved. The inventory is maintained for case load management, and monthly and quarterly reporting purposes. The data is constantly under review and frequently updated.	77.5%	93%
Measure: Percentage of decisions on completed OTI license applications rendered within 60 calendar days of receipt, facilitating lawful operation of OTIs with the appropriate character and experience requirements. Validation: This outcome goal is measured by comparing data fields in an internal database that contains, among other data points, the date the OTI license application is accepted for processing and the date a licensing determination is made or the application process has been completed. The difference between these two dates is the length of time to render a decision on an OTI application accepted for processing. The database is maintained for daily case load management, and monthly and quarterly reporting purposes. The data is constantly under review and frequently updated.	75%	88%
Measure: Percentage of PVOs examined during the year that have the full financial coverage required by regulation to protect against loss from non-performance or casualty. Validation: This outcome goal is measured by comparing reported financial coverage amounts against required coverage amounts. Approximately 200 cruise vessels are registered in and monitored by the Commission's Passenger Vessel (Cruise) Operator program. Operators covered by this program file semi-annual, monthly, and weekly unearned passenger revenue reports. This information is used to compare reported coverage against required coverage amounts.	95%	96%

Measure: Percentage of key Commission issuances, orders and reports are available through the Commission's website within 5 working days of receipt. Validation: This outcome goal is measured by reviewing the workflow processes for posting documents to the Commission's website docket activity logs. The date that each docket activity log is updated with new filings or issuances is compared to the date the document is filed with or issued by the Commission in a particular proceeding. The case logs are used on a daily basis by agency staff and by the public, and as such, any discrepancies are discovered and remedied quickly.	86%	100%
Measure: Percentage of <i>ombuds</i> matters and ADR services provided by the Office of Consumer Affairs and Dispute Resolution Services (CADRS) closed within six months. Validation: This outcome goal is measured using data maintained by the Commission on each <i>ombuds</i> and ADR matter opened. Cases are opened upon the request of the public for assistance and are subject to the normal fluctuations in businesses and consumers seeking help from the Commission. Cases are closed upon resolution, voluntary termination by the parties, or when the CADRS mediator determines that particular issues prevent the possibility for successful negotiation.	63%	99.6%
Measure: Percentage of formal complaints or Commission initiated orders of investigation completed within two years of filing or Commission initiation. Validation: This outcome goal is measured by using docket activity logs maintained by the Commission and used for docket management, and monthly and annual reporting purposes. The docket logs are used on a daily basis by agency staff and by the public, and as such, any discrepancies are discovered and remedied quickly.	68%	100%

Table 2: Performance Measure Trends, FY 2016-2020

Strategic Goal No. 1: Maintain a competitive and reliable international ocean transportation supply system.							
Performance Measure	FY 2016	FY2017	FY 2018	FY 2019	FY 2020		
Measure: Percentage of FMC-filed agreements reviewed at Commission level which are modified through negotiation to							
mitigate anti-competitive effects.							
TARGET	N/A*	N/A*	50%*	51%	52%		
ACTUAL	N/A*	N/A*	100%	67%	60%		
TARGET MET/UNMET	N/A*	N/A*	MET	MET	MET		
Measure: Percentage o	f agreement monitor	ing reports reviewed	within 30 days of rec	eipt to detect actiona	ble information		
including market-distort			·	•			
TARGET	N/A*	N/A*	65%*	66%	67%		
ACTUAL	N/A*	N/A*	89%	79%	91%		
TARGET MET/UNMET	N/A*	N/A*	MET	MET	MET		
Strategic Goal No. 1: M	•	·	ional ocean transpor	tation supply system.			
Measure: Percentages	•		· · · · · · · · · · · · · · · · · · ·				
TARGET	40.5%	41%	N/A*	N/A*	N/A*		
ACTUAL	51%	51%	N/A*	N/A*	N/A*		
TARGET MET/UNMET	MET	MET	N/A*	N/A*	N/A*		
Strategic Goal No. 2: Pr			•	•	,,,		
Measure: Percentage o			·	· · · · · · · · · · · · · · · · · · ·	vorable judgment		
settlement, issuance of				, . 200 Ca tin Ough Ta	jaagment,		
TARGET	77.5%	77.5%	77.5%	77.5%	77.5%		
ACTUAL	88.6%	82.8%	85.8%	97%	93%		
TARGET MET/UNMET	MET	MET	MET	MET	MET		
Measure: Percentage o							
facilitating lawful opera					i receipt,		
TARGET	75%	75%	75%	75%	75%		
ACTUAL	79.7%**	95%	97%	96%	88%		
TARGET MET/UNMET	MET	MET	MET	MET	MET		
Measure: Percentage o							
against loss from non-pe			c the run financial cov	rerage required by reg	sulation to protect		
TARGET	95%	95%	95%	95%	95%		
ACTUAL	96%	100%	99%	96%	96%		
TARGET MET/UNMET	MET	MET	MET	MET	MET		
Measure: Percentage o							
within 5 working days of	·	dances, orders and re	ports triat are availab	ne tillough the collin	iissioii s website		
TARGET	80%	82%	84%	84%	86%		
ACTUAL	90%	95%	97%	99%	100%		
TARGET MET/UNMET	MET	MET			MET		
			MET 6 months of request f	MET	IVIET		
Measure: Percentage o					629/		
TARGET	N/A	60%*	60.5%*	61%	63%		
ACTUAL TARGET MART	N/A	99%	97%	98%	99.59%		
TARGET MET/UNMET	N/A	MET	MET	MET	MET		
Measure: Percentage of formal complaints or Commission initiated orders of investigation completed within two years of filing							
or Commission initiation		C20/	C40/	CC0/	C00/		
TARGET	60%	62%	64%	66%	68%		
ACTUAL TABLET (UNIVERSE	86%	79%	38%	43%	100%		
TARGET MET/UNMET	MET	MET	UNMET	UNMET	MET		
Measure: Number of ca	ises opened and close	ea each fiscal year us	ing Ombuds and ADR	services assisting con	sumers to recover		
goods or funds.**	a c-						
TARGET	825	N/A	N/A	N/A	N/A		
	770	N/A	N/A	N/A	N/A		
ACTUAL TARGET MET/UNMET	778 UNMET	N/A	N/A	N/A	N/A		

^{*}This measure was replaced by the first 2 new measures listed under Strategic Goal No. 1 in the Commission's FY 2018-2022 Strategic Plan. For additional historical data on this performance measure, see published Commission Performance and Accountability Reports posted on its website

^{**}To more accurately reflect the FMC's performance in this area, this measure was replaced in FY 2017. For additional historical data on this performance measure, see published Commission Performance and Accountability Reports posted on its website.



PART THREE: FINANCIAL INFORMATION

Fiscal Year 2020

MESSAGE FROM THE CHIEF FINANCIAL OFFICER / MANAGING DIRECTOR

I am pleased to present this Financial Information section for Fiscal Year 2020. For the 17th consecutive year, an independent auditor has rendered an unmodified opinion on the FMC's financial statements, identifying no deficiencies in internal control over financial reporting considered to be material weaknesses. The auditor's tests for compliance with selected provisions of applicable laws, regulations and contracts disclosed no instances of noncompliance for FY 2020 reportable under U.S. generally accepted government auditing standards. This demonstrates the Commission's



continued record of strong fiscal stewardship on behalf of the American people and commitment to maintaining high standards for the financial management of resources entrusted to it.

The financial statements and related notes, prepared in conformity with accounting principles generally accepted in the U.S., and requirements of OMB Circular A-136, *Financial Reporting Requirements*, revised August 27, 2020, fairly present the Commission's financial position.

The FMC's financial condition is sound, internal controls are sufficient to ensure that its budget authority is not exceeded, and that funds are used efficiently and effectively. The following key accomplishments demonstrate the effectiveness and efficiency of the FMC's acquisition and financial functions during Fiscal Year 2020:

- A continuous record of no material weaknesses, significant control deficiencies, or nonconformance with the FMFIA and other applicable laws and regulations;
- Collecting, in civil enforcement proceedings and user fees, \$188,693;
- Continued focus on internal controls and risk management, as mandated by OMB Circular A-123, providing budget information in concise, reliable, and understandable formats;
- Accurate, timely issuance of financial statements as required by the Accountability of Tax Dollars Act of 2002, prepared from, and fully supported by, the books and records of the FMC in accordance with Generally Accepted Accounting Principles (GAAP), standards approved by the Federal Accounting Standards Advisory Board (FASAB), and OMB Circular A-136; and
- Successful implementation of the Digital Accountability and Transparency Act of 2014 (DATA Act), which provides detailed information on the FMC's careful stewardship of resources on the USASpending.gov website.

The FMC continually strives for exemplary financial management of its resources, and to enhance operational efficiency while protecting the interest of the American shipping public. I remain confident that the high level of quality financial management at the Commission will continue in the coming fiscal years.

/s/
Karen V. Gregory
Chief Financial Officer/Managing Director
November 16, 2020

PRINCIPAL FINANCIAL STATEMENTS

The principal financial statements presented include:

- Balance Sheet Presents the combined amounts the agency had to use or distribute (assets) versus the amounts the agency owed (liabilities), and the difference between the two (net position);
- Statement of Net Cost Presents the annual cost of agency operations. The gross cost less any offsetting revenue is used to determine the net cost;
- Statement of Changes in Net Position Reports the accounting activities that caused the change in net position during the reporting period;
- Statement of Budgetary Resources Reports how budgetary resources were made available and the status of those resources at fiscal year-end; and
- Statement of Custodial Activity Reports collections and their disposition by the agency on behalf of the Treasury General Fund. The FMC acts as custodian and does not have use of these funds.

LIMITATIONS OF THE FINANCIAL STATEMENTS

The principal financial statements have been prepared to report the financial position and results of operations of the FMC, pursuant to the requirements of 31 U.S.C. § 3515(b). While the statements have been prepared from the books and records of the agency in accordance with GAAP for Federal entities and the formats prescribed by OMB, the statements are in addition to the financial reports used to monitor and control budgetary resources, which are prepared from the same books and records. The statements should be read with the understanding that they are for a component of the U.S. Government, a sovereign entity. Therefore, liabilities not covered by budgetary resources cannot be liquidated without the enactment of an appropriation, and the payment of all liabilities other than for contracts can be abrogated by the sovereign entity. Other limitations are included in the footnotes to the principal statements. The accompanying notes are an integral part of these statements.

The Federal Maritime Commission's financial statements were audited by Dembo Jones, P.C., under contract to the FMC's Office of the Inspector General.



REPORT ON THE FINANCIAL STATEMENTS AUDIT OF THE FEDERAL MARITIME COMMISSION

FOR THE FISCAL YEARS ENDED SEPTEMBER 30, 2020 AND 2019



FEDERAL MARITIME COMMISSION Washington, DC 20573

November 16, 2020

Office of Inspector General

Dear Chairman Khouri, and Commissioners Dye, Maffei, Sola, and Bentzel:

I am pleased to provide the attached audit report required by the Accountability for Tax Dollars Act of 2002 (ATDA), which presents an unmodified (clean) opinion on the Federal Maritime Commission's (FMC) fiscal year (FY) 2020 and 2019 financial statements. The audit results indicate that the FMC has established an internal control structure that facilitates the preparation of reliable financial and performance information. The Office of Inspector General (OIG) commends the FMC for the noteworthy accomplishment of attaining an unmodified opinion.

The OIG contracted with the independent certified public accounting firm Dembo Jones, P.C. to: perform the audit of the FMC's financial statements for the fiscal years ending September 30, 2020 and 2019; consider internal control over financial reporting; and test the agency's compliance with certain provisions of applicable laws, regulations, and contracts that could have a direct and material effect on the financial statements. The OIG contract required that the audit be performed in accordance with U.S. Generally Accepted Government Auditing Standards and Office of Management and Budget (OMB) audit guidance.

In its audit of the FMC, Dembo Jones found: the financial statements were fairly presented, in all material respects, in conformity with U.S. Generally Accepted Accounting Principles; there were no material weaknesses or significant deficiencies in internal control over financial reporting; and no reportable noncompliance issues with the laws and regulations tested.

In connection with the OIG's contract, the OIG reviewed Dembo Jones' report and related documentation and inquired of its representatives. Our review, as differentiated from an audit in accordance with U.S. Generally Accepted Government Auditing Standards, was not intended to enable the OIG to express, and we do not express, opinions on FMC's financial statements or internal control; or conclusions on compliance with laws and regulations. Dembo Jones is responsible for the attached auditors' report dated November 16, 2020 and the conclusions expressed in the report. However, our review disclosed no instances where Dembo Jones did not comply, in all material respects, with Generally Accepted Government Auditing Standards.

The OIG would like to thank FMC staff; especially the Office of Budget and Finance, for their assistance in helping Dembo Jones and the OIG meet the audit objectives.

Respectfully submitted,

/s/ Jon Hatfield Inspector General

Attachment

cc: Office of the Managing Director Office of the General Counsel Office of Budget and Finance

INDEPENDENT AUDITORS' REPORT



Independent Auditor's Report

To Chairman Khouri Federal Maritime Commission

In our audits of the fiscal years 2020 and 2019 financial statements of Federal Maritime Commission (FMC) we found:

- a) FMC's financial statements as of and for the fiscal years ended September 30, 2020 and 2019, are presented fairly, in all material respects, in accordance with U.S. generally accepted accounting principles;
- b) no material weaknesses in internal control over financial reporting based on the limited procedures we performed; and
- c) no reportable noncompliance for fiscal year 2020 with provisions of applicable laws, regulations and contracts we tested.

The following sections discuss in more detail (1) our report on the financial statements, which includes required supplementary information (RSI), such as "Management's Discussion and Analysis"; (2) our report on internal control over financial reporting; (3) our report on compliance with laws, regulations and contracts; and (4) agency comments.

Report on the Financial Statements

In accordance with Generally Accepted Government Auditing Standards (GAGAS) and Office of Management and Budget (OMB) Bulletin No. 19-03, *Audit Requirements for Federal Financial Statements*, we have audited FMC's financial statements. FMC's financial statements comprise the balance sheets as of September 30, 2020, and 2019; the related statements of net cost, changes in net position, budgetary resources and custodial activity for the fiscal years then ended; and the related notes to the financial statements.

We conducted our audits in accordance with U.S. generally accepted government auditing standards. We believe that the audit evidence we obtained is sufficient and appropriate to provide a basis for our audit opinions.

Management's Responsibility for the Financial Statements

FMC's management is responsible for (1) the preparation and fair presentation of these financial statements in accordance with U.S. generally accepted accounting principles; (2) preparing, measuring, and presenting the RSI in accordance with U.S. generally accepted accounting principles; (3) preparing and presenting other information included in documents containing the audited financial statements and auditor's report, and ensuring the consistency of that information with the audited financial statements and the RSI; and (4) maintaining effective internal control over financial reporting, including the design, implementation, and maintenance of internal control relevant to the preparation and fair presentation of financial statements that are free from material misstatement, whether due to fraud or error.

Auditor's Responsibility

Our responsibility is to express an opinion on these financial statements based on our audits. U.S. generally accepted government auditing standards require that we plan and perform the audit to obtain reasonable assurance about whether the financial statements are free from material misstatement. We are also responsible for applying certain limited procedures to RSI and other information included with the financial statements.

An audit of financial statements involves performing procedures to obtain audit evidence about the amounts and disclosures in the financial statements. The procedures selected depend on the auditor's judgment, including the auditor's assessment of the risks of material misstatement of the financial statements, whether due to fraud or error. In making those risk assessments, the auditor considers internal control relevant to the entity's preparation and fair presentation of the financial statements in order to design audit procedures that are appropriate in the circumstances, but not for the purpose of expressing an opinion on the effectiveness of the entity's internal control. Accordingly, we express no such opinion. An audit of financial statements also involves evaluating the appropriateness of the accounting policies used and the reasonableness of significant accounting estimates made by management, as well as evaluating the overall presentation of the financial statements. Our audits also included performing such other procedures as we considered necessary in the circumstances.

Opinion on Financial Statements

In our opinion, FMC's financial statements present fairly, in all material respects, FMC's financial position as of September 30, 2020 and 2019, and its net costs of operations, changes in net position, budgetary resources and custodial activity for the fiscal years then ended in accordance with U.S. generally accepted accounting principles.

Other Matters

Required Supplementary Information

U.S. generally accepted accounting principles issued by the Federal Accounting Standards Advisory Board (FASAB) require that the RSI be presented to supplement the financial

statements. Although the RSI is not a part of the financial statements, FASAB considers this information to be an essential part of financial reporting for placing the financial statements in appropriate operational, economic, or historical context. We have applied certain limited procedures to the RSI in accordance with U.S. generally accepted government auditing standards, which consisted of inquiries of management about the methods of preparing the RSI and comparing the information for consistency with management's responses to the auditor's inquiries, the financial statements, and other knowledge we obtained during the audit of the financial statements, in order to report omissions or material departures from FASAB guidelines, if any, identified by these limited procedures. We did not audit and we do not express an opinion or provide any assurance on the RSI because the limited procedures we applied do not provide sufficient evidence to express an opinion or provide any assurance.

Other Information

FMC's other information contains a wide range of information, some of which is not directly related to the financial statements. This information is presented for purposes of additional analysis and is not a required part of the financial statements or the RSI. We read the other information included with the financial statements in order to identify material inconsistencies, if any, with the audited financial statements. Our audit was conducted for the purpose of forming an opinion on FMC's financial statements. We did not audit and do not express an opinion or provide any assurance on the other information.

Report on Internal Control over Financial Reporting

In connection with our audits of the FMC's financial statements, we considered the FMC's internal control over financial reporting, consistent with our auditor's responsibility discussed below. We performed our procedures related to the FMC's internal control over financial reporting in accordance with U.S. generally accepted government auditing standards.

Management's Responsibility

FMC management is responsible for maintaining effective internal control over financial reporting, including the design, implementation, and maintenance of internal control relevant to the preparation and fair presentation of financial statements that are free from material misstatement, whether due to fraud or error.

Auditor's Responsibility

In planning and performing our audit of FMC's financial statements as of and for the year ended September 30, 2020, in accordance with U.S. generally accepted government auditing standards, we considered the FMC's internal control over financial reporting as a basis for designing audit procedures that are appropriate in the circumstances for the purpose of expressing our opinion on the financial statements, but not for the purpose of expressing an opinion on the effectiveness of the FMC's internal control over financial reporting. Accordingly, we do not express an opinion on the FMC's internal control over financial reporting. We are required to report all deficiencies that

are considered significant deficiencies or material weaknesses. We did not consider all internal controls relevant to operating objectives, such as those controls relevant to preparing performance information and ensuring efficient operations.

Definition and Inherent Limitations of Internal Control over Financial Reporting

An entity's internal control over financial reporting is a process effected by those charged with governance, management, and other personnel, the objectives of which are to provide reasonable assurance that (1) transactions are properly recorded, processed, and summarized to permit the preparation of financial statements in accordance with U.S. generally accepted accounting principles, and assets are safeguarded against loss from unauthorized acquisition, use, or disposition, and (2) transactions are executed in accordance with provisions of applicable laws, including those governing the use of budget authority, regulations and contracts, noncompliance with which could have a material effect on the financial statements.

Because of its inherent limitations, internal control over financial reporting may not prevent, or detect and correct, misstatements due to fraud or error.

Results of Our Consideration of Internal Control over Financial Reporting

Our consideration of internal control was for the limited purpose described above, and was not designed to identify all deficiencies in internal control that might be material weaknesses and significant deficiencies or to express an opinion on the effectiveness of the FMC's internal control over financial reporting. Given these limitations, during our audit, we did not identify any deficiencies in internal control over financial reporting that we consider to be material weaknesses. However, material weaknesses may exist that have not been identified.

Intended Purpose of Report on Internal Control over Financial Reporting

The purpose of this report is solely to describe the scope of our consideration of the FMC's internal control over financial reporting and the results of our procedures, and not to provide an opinion on the effectiveness of the FMC's internal control over financial reporting. This report is an integral part of an audit performed in accordance with U.S. generally accepted government auditing standards in considering internal control over financial reporting. Accordingly, this report on internal control over financial reporting is not suitable for any other purpose.

Report on Compliance with Laws, Regulations and Contracts

In connection with our audits of FMC's financial statements, we tested compliance with selected provisions of applicable laws, regulations and contracts, consistent with our auditor's responsibility discussed below. We caution that noncompliance may occur and not be detected by these tests. We performed our tests of compliance in accordance with U.S. generally accepted government auditing standards.

Management's Responsibility

FMC management is responsible for complying with laws, regulations and contracts applicable to FMC.

Auditor's Responsibility

Our responsibility is to test compliance with selected provisions of applicable laws, regulations and contracts applicable to FMC that have a direct effect on the determination of material amounts and disclosures in FMC's financial statements, and perform certain other limited procedures. Accordingly, we did not test compliance with all laws, regulations and contracts applicable to FMC.

Results of Our Tests for Compliance with Laws, Regulations and Contracts

Our tests for compliance with selected provisions of applicable laws, regulations and contracts disclosed no instances of noncompliance for fiscal year 2020 that would be reportable under U.S. generally accepted government auditing standards. However, the objective of our tests was not to provide an opinion on compliance with laws, regulations and contracts applicable to FMC. Accordingly, we do not express such an opinion.

Intended Purpose of Report on Compliance with Laws, Regulations and Contracts

The purpose of this report is solely to describe the scope of our testing of compliance with selected provisions of applicable laws, regulations and contracts, and the results of that testing, and not to provide an opinion on compliance. This report is an integral part of an audit performed in accordance with U.S. generally accepted government auditing standards in considering compliance. Accordingly, this report on compliance with laws, regulations and contracts is not suitable for any other purpose.

Rockville, Maryland November 16, 2020

Damko Jones, P.C.

APPENDIX A

FEDERAL MARITIME COMMISSION COMMENTS ON AUDIT REPORT



Federal Maritime Commission Washington, DC 20573

Office of the Managing Director

November 16, 2020

Donald K. Marshall, CPA Dembo Jones, P.C. 6010 Executive Boulevard, Suite 900 Rockville, MD 20852

Dear Mr. Marshall:

I have reviewed the financial statements audit report for the Federal Maritime Commission for fiscal year 2020. I concur with the audit report's findings that the financial statements fairly present the Commission's financial position during the fiscal year ending September 30, 2020, and that the financial statements are in conformity with U.S. Generally Accepted Accounting Principles; that the FMC has maintained, in all material respects, effective internal control over financial reporting; and that there were no instances of reportable noncompliance with laws and regulations tested by the auditors.

The Commission appreciates Dembo Jones' work over the past fiscal year. Sincerely,

/s/ Karen V. Gregory Chief Financial Officer / Managing Director

APPENDIX B

FEDERAL MARITIME COMMISSION FINANCIAL STATEMENTS

FOR THE YEARS ENDED SEPTEMBER 30, 2020 AND 2019

Table of Contents

Balance Sheet	41
Statement of Net Cost	42
Statement of Changes in Net Position	43
Statement of Budgetary Resources	44
Statement of Custodial Activity	45
Notes to the Financial Statements	46

The accompanying notes are an integral part of these financial statements.

FEDERAL MARITIME COMMISSION BALANCE SHEET AS OF SEPTEMBER 30, 2020 AND 2019 (In Dollars)

	2020	2019	
Assets:			
Intragovernmental			
Fund Balance With Treasury (Note 2)	\$ 8,239,096	\$	7,250,803
Other (Note 5)	14,584		-
Total Intragovernmental	8,253,680		7,250,803
A	05.600		0.700
Accounts Receivable, Net (Note 3)	85,609		8,708
General Property, Plant, and Equipment, Net (Note 4)	5,612		43,109
Total Assets	\$ 8,344,901	\$	7,302,620
Liabilities:	_		_
Intragovernmental			
Accounts Payable	\$ 77,636	\$	3,026
Other (Note 7)	298,355		168,237
Total Intragovernmental	375,991		171,263
	_		_
Accounts Payable	1,153,165		284,477
Federal Employee and Veteran Benefits (Note 6)	-		2,022
Other (Note 7)	2,550,967		2,115,779
Total Liabilities (Note 6)	\$ 4,080,123	\$	2,573,541
Net Position:			
Unexpended Appropriations - All Other Funds	\$ 5,858,992	\$	6,130,844
Cumulative Results of Operations - All Other Funds	(1,594,214)		(1,401,765)
Total Net Position	\$ 4,264,778	\$	4,729,079
Total Liabilities and Net Position	\$ 8,344,901	\$	7,302,620

FEDERAL MARITIME COMMISSION STATEMENT OF NET COST FOR THE YEARS ENDED SEPTEMBER 30, 2020 AND 2019 (In Dollars)

	2020	2019
Gross Program Costs:		
Operational and Administrative:		
Gross Costs	\$ 28,769,515	\$ 27,603,806
Less: Earned Revenue	(89,149)	(84,364)
Net Program Costs	\$ 28,680,366	\$ 27,519,442
Office of Inspector General:		
Gross Costs	\$ 580,585	\$ 372,938
Net Program Costs	\$ 580,585	\$ 372,938
Net Cost of Operations	\$ 29,260,951	\$ 27,892,380

FEDERAL MARITIME COMMISSION STATEMENT OF CHANGES IN NET POSITION FOR THE YEARS ENDED SEPTEMBER 30, 2020 AND 2019 (In Dollars)

	2020	2019		
Unexpended Appropriations:				
Beginning Balances	\$ 6,130,844	\$ 5,326,391		
Budgetary Financing Sources:				
Appropriations Received	28,000,000	27,490,000		
Other Adjustments	(229,916)	(328,969)		
Appropriations Used	(28,041,936)	(26,356,578)		
Total Budgetary Financing Sources	(271,852)	804,453		
Total Unexpended Appropriations	\$ 5,858,992	\$ 6,130,844		
Cumulative Results of Operations:				
Beginning Balances	\$ (1,401,765)	\$ (1,186,647)		
Dudasta w Financina Camasa				
Budgetary Financing Sources:	20.041.026	26.256.550		
Appropriations Used	28,041,936	26,356,578		
Other Financing Sources (Non-Exchange):				
Imputed Financing	1,026,536	1,320,684		
Other	30	-		
Total Financing Sources	29,068,502	27,677,262		
Net Cost of Operations	 (29,260,951)	(27,892,380)		
Net Change	(192,449)	(215,118)		
Cumulative Results of Operations	\$ (1,594,214)	\$ (1,401,765)		
Net Position	\$ 4,264,778	\$ 4,729,079		

FEDERAL MARITIME COMMISSION STATEMENT OF BUDGETARY RESOURCES FOR THE YEARS ENDED SEPTEMBER 30, 2020 AND 2019 (In Dollars)

	2020			2019
Budgetary Resources:				
Unobligated balance from prior year budget authority, net				
(discretionary and mandatory)	\$	1,525,442	\$	1,125,368
Appropriations		28,000,000		27,490,000
Spending authority from offsetting collections		89,179		84,364
Total Budgetary Resources	\$	29,614,621	\$	28,699,732
Status of Budgetary Resources:				
New obligations and upward adjustments (total)	\$	27,584,164	\$	27,339,179
Unobligated balance, end of year:				
Apportioned, unexpired account		588,559		344,043
Unexpired unobligated balance, end of year		588,559		344,043
Expired unobligated balance, end of year		1,441,898		1,016,510
Unobligated balance, end of year (total)		2,030,457		1,360,553
Total Budgetary Resources	\$	29,614,621	\$	28,699,732
Outlays, Net and Disbursements, Net:				
Outlays, net (total)		26,781,791		26,144,852
Distributed Offsetting Receipts		(191,075)		(233,789)
Agency outlays, net	\$	26,590,716	\$	25,911,063
Disbursements, net (total) (mandatory)	\$	26,781,791	\$	26,144,852

FEDERAL MARITIME COMMISSION STATEMENT OF CUSTODIAL ACTIVITY FOR THE YEARS ENDED SEPTEMBER 30, 2020 AND 2019 (In Dollars)

	2020	2019
Total Custodial Revenue:		
Sources of Cash Collections:		
Miscellaneous	\$ 188,693	\$ 891,166
Total Cash Collections (Note 14)	188,693	891,166
Accrual Adjustments	77,637	170
Total Custodial Revenue	266,330	891,336
Disposition of Collections:		
Transferred to Others (by Recipient)	188,693	891,166
Increase/(Decrease) in Amounts Yet to be Transferred	77,631	(23)
Retained by the Reporting Entity	6	193
Total Disposition of Collections	266,330	891,336
Net Custodial Activity	\$ -	\$ -



FEDERAL MARITIME COMMISSION NOTES TO THE FINANCIAL STATEMENTS

NOTE 1. SUMMARY OF SIGNIFICANT ACCOUNTING POLICIES

A. REPORTING ENTITY

The Federal Maritime Commission (FMC or Commission) was established as an independent regulatory agency on August 12, 1961. The FMC is responsible for the regulation of oceanborne transportation in the foreign commerce of the United States. The principal statutes or statutory provisions administered by the Commission are the Shipping Act of 1984, as amended by the Ocean Shipping Reform Act of 1998, the Foreign Shipping Practices Act of 1988 (FSPA), section 19 of the Merchant Marine Act of 1920, and sections 2 and 3 of Public Law No. 89-777.

The Commission monitors the activities of ocean common carriers, marine terminal operators (MTOs), agreements among ocean common carriers and/or MTOs, ports and ocean transportation intermediaries (non-vessel-operating common carriers and ocean freight forwarders) operating in the U.S. foreign commerce to ensure they maintain just and reasonable practices; maintains trade monitoring, enforcement and dispute resolution programs designed to assist regulated entities in achieving compliance and to detect and remedy malpractices and violations of the 1984 Act; monitors the laws and practices of foreign governments which could have a discriminatory or otherwise adverse impact on shipping conditions in U.S. trades, and imposes remedial action, as appropriate, pursuant to section 19 of the 1920 Act or FSPA; enforces special regulatory requirements applicable to carriers owned or controlled by foreign governments; processes and reviews agreements, service contracts, and service arrangements pursuant to the 1984 Act for compliance with statutory requirements; and reviews common carriers' privately published tariff systems for accessibility and accuracy, as required by OSRA.

The FMC also issues licenses to qualified ocean transportation intermediaries (OTIs) in the U.S., ensures that all OTIs are bonded or maintain other evidence of financial responsibility, and ensures that passenger vessel operators (PVOs) demonstrate adequate financial responsibility in case of nonperformance of voyages or death or injury occurring to passengers.

The FMC is composed of five Commissioners appointed for five-year terms by the President with the advice and consent of the Senate. The President designates one of the Commissioners to serve as Chairman, who is the chief executive and administrative officer of the FMC.

The FMC reporting entity is comprised of General Funds and General Miscellaneous Receipts. General Funds are accounts used to record financial transactions arising under congressional appropriations or other authorizations to spend general revenues. General Fund Miscellaneous Receipts are accounts established for receipts of non-recurring activity, such as fines, penalties, fees and other miscellaneous receipts for services and benefits.

The FMC makes custodial collections and holds custodial receivables that are non-entity assets and are transferred to Treasury at fiscal year-end. The FMC has rights and ownership of all assets reported in these financial statements. FMC does not possess any non-entity assets.

B. BASIS OF PRESENTATION

The financial statements have been prepared to report the financial position and results of operations of FMC. The Balance Sheet presents the financial position of the Commission. The Statement of Net Cost presents the Commission's operating results; the Statement of Changes in Net Position displays the changes in the Commission's equity accounts. The Statement of Budgetary Resources presents the sources, status, and uses of the Commission's resources and follows the rules for the Budget of the United States Government.

The statements are a requirement of the Chief Financial Officers Act of 1990 and the Government Management Reform Act of 1994. They have been prepared from, and are fully supported by, the books and records of FMC in accordance with the hierarchy of accounting principles generally accepted in the United States of America, standards issued by the Federal Accounting Standards Advisory Board (FASAB), Office of Management and Budget (OMB) Circular A-136, *Financial Reporting Requirements*, as amended, and FMC accounting policies which are summarized in this note. These statements, with the exception of the Statement of Budgetary Resources, are different from financial management reports, which are also prepared pursuant to OMB directives that are used to monitor and control FMC's use of budgetary resources. The financial statements and associated notes are presented on a comparative basis. Unless specified otherwise, all amounts are presented in dollars.

C. BASIS OF ACCOUNTING

Transactions are recorded on both an accrual accounting basis and a budgetary basis. Under the accrual method, revenues are recognized when earned, and expenses are recognized when a liability is incurred, without regard to receipt or payment of cash. Budgetary accounting facilitates compliance with legal requirements on the use of federal funds.

D. FUND BALANCE WITH TREASURY

FBWT is an asset of a reporting entity and a liability of the General Fund. It is the aggregate amount of the FMC's funds with Treasury in expenditure, receipt, and deposit fund accounts. Appropriated funds recorded in expenditure accounts are available to pay current liabilities and finance authorized purchases.

The FMC does not maintain bank accounts of its own, has no disbursing authority, and does not maintain cash held outside of Treasury. When the reporting entity seeks to use FBWT or investments in Government securities to liquidate budgetary obligations, Treasury will finance the disbursements in the same way it finances all other disbursements, which is to borrow from the public if there is a budget deficit (and to use current receipts if there is a budget surplus). Funds are disbursed for the agency on demand.

E. ACCOUNTS RECEIVABLE

Accounts receivable consists of amounts owed to FMC by other Federal agencies and the general public. Amounts due from Federal agencies are considered fully collectible. An allowance for uncollectible accounts receivable from the public is established when, based upon a review of outstanding accounts and the failure of all collection efforts, management determines that collection is unlikely to occur considering the debtor's ability to pay.

F. PROPERTY, EQUIPMENT, AND SOFTWARE

Property, equipment and software represent furniture, fixtures, equipment, and information technology hardware and software which are recorded at original acquisition cost and are depreciated or amortized using the straight-line method over their estimated useful lives. Major alterations and renovations are capitalized, while maintenance and repair costs are expensed as incurred. FMC's capitalization threshold is \$25,000 for individual purchases. Property, equipment, and software acquisitions that do not meet the

capitalization criteria are expensed upon receipt. Applicable standard governmental guidelines regulate the disposal and convertibility of agency property, equipment, and software. The useful life classify-cations for capitalized assets are as follows:

Description	Useful Life (years)
Leasehold Improvements	5
Office Furniture	5
Computer Equipment	5
Office Equipment	5
Software	5

G. ADVANCES AND PREPAID CHARGES

Advance payments are generally prohibited by law. There are some exceptions, such as reimbursable agreements, subscriptions and payments to contractors and employees. Payments made in advance of the receipt of goods and services are recorded as advances or prepaid charges at the time of prepayment and recognized as expenses when the related goods and services are received.

H. LIABILITIES

Liabilities represent the amount of funds likely to be paid by the FMC as a result of transactions or events that have already occurred.

The FMC reports its liabilities under two categories, Intragovernmental and With the Public. Intragovernmental liabilities represent funds owed to another government agency. Liabilities with the Public represent funds owed to any entity or person that is not a federal agency, including private sector firms and federal employees. Each of these categories may include liabilities that are covered by budgetary resources and liabilities not covered by budgetary resources.

Liabilities covered by budgetary resources are liabilities funded by a current appropriation or other funding source. These consist of accounts payable and accrued payroll and benefits. Accounts payable represent amounts owed to another entity for goods ordered and received and for services rendered except for employees. Accrued payroll and benefits represent payroll costs earned by employees during the fiscal year which are not paid until the next fiscal year.

Liabilities not covered by budgetary resources are liabilities that are not funded by any current appropriation or other funding source. These liabilities consist of accrued annual leave, actuarial Federal Employees' Compensation Act (FECA), and the amounts due to Treasury for collection and accounts receivable of civil penalties and FOIA request fees.

I. ANNUAL, SICK, AND OTHER LEAVE

Annual leave is accrued as it is earned, and the accrual is reduced as leave is taken. The balance in the accrued leave account is adjusted to reflect current pay rates. Liabilities associated with other types of vested leave, including compensatory, re-stored leave, and sick leave in certain circum-stances, are accrued at year-end, based on latest pay rates and unused hours of leave. Funding will be obtained from future financing sources to the extent that current or prior year appropriations are not available to fund annual and other types of vested leave earned but not taken. Non-vested leave is expensed when used. Any liability for sick leave that is accrued but not taken by a Civil Service Retirement System (CSRS)-covered employee is transferred to the Office of Personnel Management (OPM) upon the retirement of that individual. Credit is given for sick leave balances in the computation of annuities upon the retirement of Federal Employees Retirement System (FERS)-covered employees.

J. ACCRUED AND ACTUARIAL WORKERS' COMPENSATION

The FECA administered by the U.S. Department of Labor (DOL) addresses all claims brought by the FMC employees for on-the-job injuries. The DOL bills each agency annually as its claims are paid, but

payment of these bills is deferred for two years to allow for funding through the budget process. Similarly, employees that the FMC terminates without cause may receive unemployment compensation benefits under the unemployment insurance program also administered by the DOL, which bills each agency quarterly for paid claims. Future appropriations will be used for the reimbursement to DOL. The liability consists of (1) the net present value of estimated future payments calculated by the DOL, and (2) the unreimbursed cost paid by DOL for compensation to recipients under the FECA.

K. RETIREMENT PLANS

FMC employees participate in either the CSRS or the FERS. The employees who participate in CSRS are beneficiaries of FMC matching contribution, equal to 7% of pay, distributed to their annuity account in the Civil Service Retirement and Disability Fund.

Prior to December 31, 1983, all employees were covered under the CSRS program. From January 1, 1984 through December 31, 1986, employees had the option of remaining under CSRS or joining FERS and Social Security. Employees hired as of January 1, 1987 are automatically covered by the FERS program. Both CSRS and FERS employees may participate in the federal Thrift Savings Plan (TSP). FERS employees receive an automatic agency contribution equal to 1% of pay and FMC matches any employee contribution up to an additional 4% percent of pay. For FERS participants, FMC also contributes the employer's matching share of Social Security.

FERS employees and certain CSRS reinstatement employees are eligible to participate in the Social Security program after retirement. In these instances, FMC remits the employer's share of the required contribution.

The FMC recognizes the imputed cost of pension and other retirement benefits during the employees' active years of service. OPM actuaries determine pension cost factors by calculating the value of pension benefits expected to be paid in the future and communicate these factors to FMC for current period expense reporting. OPM also pro-vides information regarding the full cost of health and life insurance benefits. FMC recognized the offsetting revenue as imputed financing sources to the extent these expenses will be paid by OPM.

FMC does not report on its financial statement's information pertaining to the retirement plans covering its employees. Reporting amounts such as plan assets, accumulated plan benefits, and related unfunded liabilities, if any, is the responsibility of the OPM, as the administrator.

L. OTHER POST-EMPLOYMENT BENEFITS

FMC employees eligible to participate in the Federal Employees' Health Benefits Plan (FEHBP) and the Federal Employees' Group Life Insurance Program (FEGLIP) may continue to participate in these programs after their retirement. The OPM has provided the FMC with certain cost factors that estimate the true cost of providing the post-retirement benefit to current employees. The FMC recognizes a current cost for these and Other Retirement Benefits (ORB) at the time the employee's services are rendered. The ORB expense is financed by OPM and offset by the FMC through the recognition of an imputed financing source.

M. USE OF ESTIMATES

The preparation of the accompanying financial statements in accordance with generally accepted accounting principles requires management to make certain estimates and assumptions that affect the reported amounts of assets, liabilities, revenues, and expenses. Actual results could differ from those estimates.

N. IMPUTED COSTS/FINANCING SOURCES

Federal Government entities often receive goods and services from other Federal Government entities without reimbursing the providing entity for all the related costs. In addition, Federal Government entities also incur costs that are paid in total or in part by other entities. An imputed financing source is

recognized by the receiving entity for costs that are paid by other entities. FMC recognized imputed costs and financing sources in fiscal years 2020 and 2019 to the extent directed by accounting standards.

O. CONTINGENCIES

Liabilities are deemed contingent when the existence or amount of the liability cannot be determined with certainty pending the outcome of future events. FMC recognizes contingent liabilities in the accompanying balance sheet and statement of net cost, when it is both probable and can be reasonably estimated. The FMC discloses contingent liabilities in the notes to the financial statements when the conditions for liability recognition are not met or when a loss from the outcome of future events is more than remote. In some cases, once losses are certain, payments may be made from the Judgment Fund maintained by the U.S. Treasury rather than from the amounts appropriated to FMC for agency operations. Payments from the Judgment Fund are recorded as an "Other Financing Source" when made.

P. CLASSIFIED ACTIVITIES

Accounting standards require all reporting entities to disclose that accounting standards allow certain presentations and disclosures to be modified, if needed, to prevent the disclosure of classified information.

NOTE 2. FUND BALANCE WITH TREASURY

Fund balance with Treasury account balances as of September 30, 2020 and 2019, were as follows:

	2020	2019		
Status of Fund Balance with Treasury:				
Unobligated Balance				
Available	\$ 588,559	\$	344,043	
Unavailable	1,441,898		1,016,510	
Obligated Balance Not Yet Disbursed	6,208,639		5,890,250	
Total	\$ 8,239,096	\$	7,250,803	

No discrepancies exist between the Fund Balance reflected on the Balance Sheet and the balances in the Treasury accounts.

The available unobligated fund balances represent the current-period amount available for obligation or commitment. At the start of the next fiscal year, this amount will become part of the unavailable balance as described in the following paragraph.

The unavailable unobligated fund balances represent the amount of appropriations for which the period of availability for obligation has expired. These balances are available for upward adjustments of obligations incurred only during the period for which the appropriation was available for obligation or for paying claims attributable to the appropriations.

The obligated balance not yet disbursed includes accounts payable, accrued expenses, and undelivered orders that have reduced unexpended appropriations but have not yet decreased the fund balance on hand (see also Note 11).

NOTE 3. ACCOUNTS RECEIVABLE

Accounts receivable balances as of September 30, 2020 and 2019, were as follows:

	2020	2019		
With the Public				
Miscellaneous Accounts Receivable	\$ 85,306	\$	8,539	
Interest Receivable	70		24	
Penalties and Fines Receivable	233		145	
Total Public Accounts Receivable	\$ 85,609	\$	8,708	
Total Accounts Receivable	\$ 85,609	\$	8,708	

The accounts receivable is primarily made up of services provided to the public. Historical experience has indicated that the majority of the receivables are collectible. There are no material uncollectible accounts as of September 30, 2020 and 2019.

NOTE 4. PROPERTY, EQUIPMENT, AND SOFTWARE

Schedule of Property, Equipment, and Software as of September 30, 2020:

Major Class	Ac	Accumulated Acquisition Amortization/ Cost Depreciation				Net Book Value		
Leasehold Improvements	\$	225,000	\$	225,000	\$	-		
Furniture & Equipment		316,289		310,677		5,612		
Total	\$	541,289	\$	535,677	\$	5,612		

Schedule of Property, Equipment, and Software as of September 30, 2019:

Major Class	Ac	Accumulated Acquisition Amortization/ Cost Depreciation		Net Book Value	
Leasehold Improvements	\$	225,000	\$	225,000	\$ -
Furniture & Equipment		316,289		273,180	43,109
Total	\$	541,289	\$	498,180	\$ 43,109

NOTE 5. OTHER ASSETS

Other assets account balances as of September 30, 2020 and 2019, were as follows:

	2020			2019		
Intragovernmental						
Advances and Prepayments	\$	14,584	\$	=		
Total Intragovernmental Other Assets	\$	14,584	\$	-		
Total Other Assets	\$	14,584	\$	-		

NOTE 6. LIABILITIES NOT COVERED BY BUDGETARY RESOURCES

The liabilities for FMC as of September 30, 2020 and 2019, include liabilities not covered by budgetary resources. Congressional action is needed before budgetary resources can be provided. Although future appropriations to fund these liabilities are likely and anticipated, it is not certain that appropriations will be enacted to fund these liabilities.

	2020	2019
Intragovernmental – Unemployment Insurance	\$ -	\$ 822
Unfunded Leave	1,605,943	1,448,743
Actuarial FECA	-	2,022
Other Liabilities		25
Total Liabilities Not Covered by Budgetary Resources	\$ 1,605,943	\$ 1,451,612
Total Liabilities Covered by Budgetary Resources	2,394,690	1,119,930
Total Liabilities Not Requiring Budgetary Resources	79,490	1,999
Total Liabilities	\$ 4,080,123	\$ 2,573,541

FECA and the Unemployment Insurance liabilities represent the unfunded liability for actual workers compensation claims and unemployment benefits paid on FMC behalf and payable to the DOL. FMC also records an actuarial liability for future workers compensation claims based on the liability to benefits paid (LBP) ratio provided by DOL and multiplied by the average of benefits paid over three years.

Unfunded leave represents a liability for earned leave and is reduced when leave is taken. The balance in the accrued annual leave account is reviewed quarterly and adjusted as needed to accurately reflect the liability at current pay rates and leave balances. Accrued annual leave is paid from future funding sources and, accordingly, is reflected as a liability not covered by budgetary resources. Sick and other leave is expensed as taken.

NOTE 7. OTHER LIABILITIES

Other liabilities account balances as of September 30, 2020 were as follows:

	Current		Non Current		Total
Intragovernmental					
Payroll Taxes Payable	\$	218,865	\$	-	\$ 218,865
Custodial Liability		79,490		-	79,490
Total Intragovernmental Other Liabilities	\$	298,355	\$	-	\$ 298,355
With the Public					
Payroll Taxes Payable	\$	29,851	\$	-	\$ 29,851
Accrued Funded Payroll and Leave		915,173		-	915,173
Unfunded Leave		1,605,943		-	1,605,943
Total Public Other Liabilities	\$	2,550,967	\$	-	\$ 2,550,967

Other liabilities account balances as of September 30, 2019 were as follows:

	Current		Non Current		Total
Intragovernmental					
Unemployment Insurance Liability	\$	822	\$	-	\$ 822
Payroll Taxes Payable		165,416		-	165,416
Custodial Liability		1,999		-	1,999
Total Intragovernmental Other Liabilities	\$	168,237	\$	-	\$ 168,237
With the Public					
Payroll Taxes Payable	\$	24,076	\$	-	\$ 24,076
Accrued Funded Payroll and Leave		642,935		-	642,935
Unfunded Leave		1,448,743		-	1,448,743
Other Liabilities		-		25	25
Total Public Other Liabilities	\$	2,115,754	\$	25	\$ 2,115,779

NOTE 8. OPERATING LEASES

FMC occupies office space in seven locations, of which six of the lease agreements are required to be accounted for as operating leases. Lease payments are increased annually based on the adjustments for operating cost and real estate tax escalations. The total operating lease expense for the periods ended September 30, 2020 and 2019, respectively were \$3,123,201 and \$3,334,306, respectively. The lease locations and terms are listed below:

Location	Term	Lease Expiration Date
Tacoma, WA	10 years	6/30/2022
Hollywood, FL	10 years	5/31/2025
San Pedro, CA	10 years	9/30/2021
Washington, DC	10 years	10/31/2022
Iselin, New Jersey	10 years	3/15/2024
Houston, TX	15 years	10/1/2033

The operating lease amount does not include estimated payments for leases with annual renewal options. The schedule of future payments for the term of the leases is as follows:

Fiscal Year	Totals
2021	\$ 3,556,568
2022	3,708,862
2023	331,498
2024	23,775
2025	15,842
Thereafter	121,391
Total Future Minimum Payments	\$ 7,757,937

NOTE 9. COMMITMENTS AND CONTINGENCIES

FMC records commitments and contingent liabilities for legal cases in which payment has been deemed probable, and for which the amount of potential liability has been estimated, including certain judgments that have been issued against the agency. The FMC has no knowledge of any lawsuits/investigations in which payment is deemed probable.

NOTE 10. INTER-ENTITY COSTS

FMC recognizes certain inter-entity costs for goods and services that are received from other federal entities at no cost or at a cost less than the full cost. Certain costs of the providing entity that are not fully reimbursed are recognized as imputed cost and are offset by imputed revenue. Such imputed costs and revenues relate to employee benefits and claims to be settled by the Treasury Judgement Fund. FMC recognizes as inter-entity costs the amount of accrued pension and post-retirement benefit expenses for current employees. The assets and liabilities associated with such benefits are the responsibility of the administering agency, OPM.

For the periods ended September 30, 2020 and 2019, respectively, inter-entity costs were as follows:

	2020	2019		
Office of Personnel Management	\$ 1,026,536	\$	1,320,684	
Total Imputed Financing Sources	\$ 1,026,536	\$	1,320,684	

NOTE 11. UNDELIVERED ORDERS AT THE END OF THE PERIOD

As of September 30, 2020, budgetary resources obligated for undelivered orders were as follows:

	Federal		No	n-Federal	Total		
Paid Undelivered Orders	\$	14,584	\$	-	\$	14,584	
Unpaid Undelivered Orders		1,454,064		2,359,886		3,813,950	
Total Undelivered Orders	\$	1,468,648	\$	2,359,886	\$	3,828,534	

As of September 30, 2019, budgetary resources obligated for undelivered orders were as follows:

	Federal		No	n-Federal	Total		
Unpaid Undelivered Orders	\$	1,222,383	\$	3,547,908	\$	4,770,291	
Total Undelivered Orders	\$	1,222,383	\$	3,547,908	\$	4,770,291	

NOTE 12. EXPLANATION OF DIFFERENCES BETWEEN THE SBR AND THE BUDGET OF THE U.S. GOVERNMENT

The President's Budget that will include fiscal year 2020 actual budgetary execution information has not yet been published. The President's Budget is scheduled for publication in February 2021 and can be found at the OMB Web site: http://www.whitehouse.gov/omb/. The 2021 Budget of the United States Government, with the "Actual" column completed for 2019, has been reconciled to the Statement of Budgetary Resources and there were no material differences.

In Millions

	New Obligations						
	Budgetary Resources		& Upward Adjustments			Net	
					Outlays		
Combined Statement of Budgetary Resources	\$	29	\$	27	\$	26	
Unobligated Balance Not Available	\$	(1)	\$	-	\$	-	
Difference - Due to Rounding	\$	(1)	\$	-	\$	1	
Budget of the U.S. Government	\$	27	\$	27	\$	27	

NOTE 13. CUSTODIAL ACTIVITY

FMC is an administrative agency, collecting for another entity or the General Fund of the Treasury. As a collecting entity, FMC measures and reports cash collections and refunds. These collections are reported as custodial revenue on the Statement of Custodial Activity. The type of cash collected is for fines, penalties and administrative fees. A small portion is for interest on the past due fines. Another component of the custodial revenue is general proprietary receipts (User Fees) for the application of licenses issued to qualified Ocean Transportation Intermediaries (OTI's) in the U.S., FMC reviews petitions, status changes and special permission fees. FMC believes that all fines, penalties, administrative fees and user fees will be collected in full. There are no material uncollectible accounts as of September 30, 2020 and 2019.

Custodial collections are reported on the Statement of Custodial Activity. The miscellaneous receipts are broken out in the general receipt funds as follows:

	2020			2019
Fines, Penalties, and Forfeitures	\$	103	\$	660,125
General Fund Proprietary Receipts (User fees)		190,950		233,770
Refunds of Proprietary Receipts (User fees)		(2,375)		(2,747)
Interest		15		19
Total Custodial Collections	\$	188,693	\$	891,166

NOTE 14. RECONCILIATION OF NET COST TO NET OUTLAYS

The reconciliation of net outlays, presented on a budgetary basis, and the net cost, presented on an accrual basis, provides an explanation of the relationship between budgetary and financial accounting information.

Reconciliation of Net Cost Outlays as of September 30, 2020:

	Intra	government	al Wi	th the Public	Total
Net Operating Cost (SNC)	\$	9,895,354	\$	19,365,597	\$ 29,260,951
Components of Net Operating Cost Not Part of the					
Budgetary Outlays					
Property, plant, and equipment depreciation		-		(37,497)	(37,497)
(Increase)/Decrease in assets not affecting Budget					
Outlays:					
Accounts receivable		-		76,902	76,902
Other assets		14,584		-	14,584
(Increase)/Decrease in liabilities not affecting					
Budget Outlays:					
Accounts payable		(74,609)		(868,686)	(943,295)
Salaries and benefits		(53,447)		(278,012)	(331,459)
Other liabilities		(76,669)		(155,153)	(231,822)
Other financing sources:					
Imputed federal employee retirement benefit costs		(1,026,536)		-	(1,026,536)
Total Components of Net Operating Cost Not Part of the					
Budget Outlays	\$	(1,216,677)	\$	(1,262,446)	\$ (2,479,123)
Components of the Budget Outlays That Are Not Part					
of Net Operating Cost					
Other		75,218		(185,750)	(110,532)
Total Components of the Budget Outlays That Are Not Part					
of Net Operating Cost	\$	75,218	\$	(185,750)	\$ (110,532)
Net Outlays (Calculated Total)	\$	8,753,895	\$	17,917,401	\$ 26,671,296
Related Amounts on the Statement of Budgetary					
Resources					
Outlays, net, (total) (SBR 4190)					26,781,791
Distributed offsetting receipts (SBR 4200)					(191,075)
Agency Outlays, Net (SBR 4210)					\$ 26,590,716
Reconciling Items:					
GR Fund (not included on the SBF	l) 59	009 USSGL	Allowa	ınce Acct Adj.	(80,580.00)

Reconciliation of Net Cost Outlays as of September 30, 2019:

	Intra	governmental	Wi	th the Public		Total
Net Operating Cost (SNC)	s	9,855,902	\$	18,036,478	\$	27,892,380
Components of Net Operating Cost Not Part of the						
Budgetary Outlays						
Property, plant, and equipment depreciation		-		(63,258)		(63,258)
(Increase)/Decrease in assets not affecting Budget						
Outlays:						
Accounts receivable		-		(1,755)		(1,755)
(Increase)/Decrease in liabilities not affecting						
Budget Outlays:						
Accounts payable		25,118		(207,516)		(182,398)
Salaries and benefits		(20,785)		(8,543)		(29,328)
Other liabilities		(524)		(149,588)		(150,112)
Other financing sources:						
Imputed federal employee retirement benefit costs		(1,320,684)		-		(1,320,684)
Total Components of Net Operating Cost Not Part of the						
Budget Outlays	\$	(1,316,875)	\$	(430,660)	\$	(1,747,535)
Components of the Budget Outlays That Are Not Part						
of Net Operating Cost						
Other		657,354		(891,136)		(233,782)
Total Components of the Budget Outlays That Are Not Part						
of Net Operating Cost	\$	657,354	\$	(891,136)	\$	(233,782)
Net Outlays (Calculated Total)	\$	9,196,381	\$	16,714,682	\$	25,911,063
Related Amounts on the Statement of Budgetary						
Resources						
Outlays, net, (total) (SBR 4190)						26,144,852
Distributed offsetting receipts (SBR 4200)					_	(233,789)
Agency Outlays, Net (SBR 4210)					\$	25,911,063



PART FOUR: OTHER INFORMATION

Fiscal Year 2020

INSPECTOR GENERAL'S STATEMENT ON MANAGEMENT AND PERFORMANCE CHALLENGES



FEDERAL MARITIME COMMISSION Washington, DC 20573

October 16, 2020

Office of Inspector General

TO: Chairman Khouri

Commissioner Dye Commissioner Maffei Commissioner Sola Commissioner Bentzel

FROM: Inspector General

SUBJECT: Inspector General's Statement on the Federal Maritime Commission's Management and

Performance Challenges

The Reports Consolidation Act of 2000 (Public Law 106-531) requires inspectors general to provide a summary and assessment of the most serious management and performance challenges facing Federal agencies, and their progress in addressing these challenges. The attached document responds to the requirements and provides the annual statement to be included in the Federal Maritime Commission's (FMC) Performance and Accountability Report (PAR) for fiscal year (FY) 2020.

This year, the Office of Inspector General (OIG) has identified two management and performance challenges, the *Coronavirus Disease 2019 (COVID-19) pandemic* and *information technology (IT) security*. Both challenges are also government-wide challenges and not unique to the FMC. This assessment is based on information derived from a combination of sources, including OIG evaluation work; Commission reports; Federal government reports; and a general knowledge of the Commission's programs.

The Reports Consolidation Act of 2000 permits agency comment on the inspector general's statements. Agency comments, if applicable, are to be included in the final version of the FMC PAR that is due by November 16, 2020.

/s/ Jon Hatfield

Attachment

Cc: Karen V. Gregory, Managing Director Peter J. King, Deputy Managing Director Steven J. Andersen, General Counsel

Kathie L. Keys, Special Assistant to the Managing Director

Office of Inspector General (OIG) Fiscal Year 2020 Management Challenges

The Management Challenge - Coronavirus Disease 2019 (COVID-19) Pandemic

COVID-19 has created significant challenges in the United States and globally due to the serious health and economic impact and turmoil, and the FMC has experienced this impact. The agency's mission is to ensure a competitive and reliable international ocean transportation supply system that supports the U.S. economy and protects the public from unfair and deceptive practices. The Commission has been focused on COVID-19 related impacts on ocean shipping and the cruise industry.

Compounding the challenges created by COVID-19 has been the location where most of the FMC's employees have been working the past several months – remotely, i.e. at home. Effectively utilizing existing computer technology, and with the implementation of remote work processes, the Commission established maximum telework flexibility due to the pandemic for its entire workforce. The agency headquarters has remained open throughout the pandemic, and several employees continue to work in their offices in Washington, D.C. Procedures have been established for those employees who continue to work at the FMC's headquarters, to include a requirement for face coverings and social distancing to maintain the health and safety of the workforce and public.

Agency Progress in Addressing the Challenge

The agency maintains a maximum telework operating status, and continued limited on-site activities as needed. Among the FMC's COVID-19 focus have been fact finding investigations, potential for regulatory relief by the agency, and an advanced notice of proposed rulemaking to address the process for cruise passengers to obtain a refund when a vessel does not sail. The cruise industry, an area the FMC has some statutory authority, has experienced significant economic impact due to COVID-19. Specifically, the Director of the Centers for Disease Control issued a No Sail Order for cruise ships in March 2020, with additional extensions since then, and continuing until at least October 31, 2020.

Early on in the response to COVID-19, the FMC Chairman asked his fellow Commissioners and agency staff to identify possible regulatory relief the agency could grant that might make a difference to American shippers and consumers, ocean carriers, non-vessel operating common carriers, freight forwarders, and marine terminal operators. In April, FMC instituted a change in the deadline for parties to file service contracts, a relief through December 31, 2020. In addition, Commissioners have led fact finding investigations related to the COVID-19 impact on the supply chain and cruise industry.

The Challenge Ahead

Consistent with Federal guidance, the FMC has drafted a plan to provide guidance for resuming a pre-COVID-19 operational status, while maintaining the health and safety of the FMC workforce and public. The plan consists of a phased approach based on the advice of public health experts. Guidance has been drafted to implement the phased approach to re-occupy facilities, provide safety measures and protocols, and set forth employee responsibilities for the new safety

requirements. FMC management provided the agency's workforce with the draft plan to resume pre-COVID operations and invited comments and questions. Along with other offices, the OIG reviewed the plan and provided comments to management.

During the pandemic, the FMC Chairman has provided weekly updates to the workforce on the agency's operating status, work activities, and reminders to follow health officials' COVID-19 guidelines, to include face coverings in public and social distancing. In a weekly update in October, the Chairman advised staff the agency continues to monitor local conditions at headquarters and field offices. In addition, the Chairman reiterated that the agency's commitment to the safety and health of Commission employees, contractors, and the public will continue to lead the agency's considerations and discussions regarding a return to the workplace and COVID-19. The OIG will continue to be engaged with agency management on their planning and decisions to return to a pre-COVID-19 operational status safely and effectively.

The Management Challenge - Information Technology (IT) Security

Over the last several years and continuing in FY 2020, the OIG has found the FMC to be focused on maintaining an effective IT security program. However, a computer incident at the FMC in the fall of 2019 demonstrated that IT security continues to be a key risk for the agency. The Government Accountability Office (GAO) maintains a high-risk program to focus attention on government operations that GAO identifies as high-risk due to their greater vulnerabilities to fraud, waste, abuse, and mismanagement or the need for transformation to address economy, efficiency, or effectiveness challenges. GAO first designated Federal information security as a government-wide high-risk area over 20 years ago. In 2003, GAO expanded this area to include computerized systems supporting the nation's critical infrastructure and, in 2015, GAO further expanded this area to include protecting the privacy of personally identifiable information.

The Office of Management and Budget (OMB) publishes an annual report to Congress in accordance with the Federal Information Security Modernization Act of 2014 (FISMA). OMB's annual report provides an analysis of agency application of intrusion detection and prevention capabilities, and information from chief information officers and inspectors general from across the executive branch. OMB's FY 2019 report recognizes that cybersecurity threats facing the Federal government and our Nation reinforce the need for strengthening the digital defense of the country's IT environment. According to the OMB report, America's infrastructure, both public and private, continues to be a top target of malicious cyber actors intent on disrupting the geopolitical and socioeconomic stability and prosperity of the United States. OMB states that this persistent threat is a constant reminder that effective cybersecurity is required by all organizations - public and private - to identify, prioritize, and manage cyber risks across their enterprise.

Agency Progress in Addressing the Challenge

FISMA establishes information security program and evaluation requirements for Federal agencies in the executive branch, including the FMC. Each year, the FMC OIG performs an independent audit of the information security program and practices of the agency. The results of the audit are reported annually to OMB; selected congressional committees; the Comptroller General; and the FMC's Commission and management.

In the OIG's *Audit of the FMC's Compliance with the Federal Information Security Modernization Act (FISMA) FY 2020*, the OIG found the FMC had effectively implemented all

the prior year FISMA recommendations. Further, the FY 2020 FISMA audit contained two new recommendations to address one finding. Specifically, the FY 2020 FISMA audit found that although the FMC has various information technology security policies and procedures, several had not been reviewed or updated in a timely manner, or they were lacking from development into a formalized policy. The OIG recommended the agency review, update, and finalize the applicable policies and procedures in accordance with Federal and agency requirements.

The Challenge Ahead

The FMC's Office of Information Technology reported in late 2019 the deployment of several additional IT security protocols to further protect the FMC's computer network. Significant cybersecurity incidents in the Federal government in recent years highlight that continued advancements in computer and communication technologies will likely result in ongoing challenges protecting Federal systems, to include the FMC. Particularly because of the FMC's small size and limited resources, it is critical for the FMC to prioritize security controls and enhancements based on risk and continue to properly plan and partner with Federal agencies to protect vital agency resources.

COMMENTS ON INSPECTOR GENERAL'S STATEMENT

The Commission welcomes the Inspector General's annual audits, reviews, and recommendations for strengthening its IT security controls and helping it to mitigate risk overall. These play an essential role in keeping the Commission up-to-date on the significant risks and challenges facing the Federal government as a whole, and are invaluable in aiding the Commission in protecting its resources. Additionally, the Commission appreciates the OIG's continuing engagement with management on the planning and decision-making process to safely return to a pre-COVID-19 operational status.

FINANCIAL STATEMENT AUDIT SUMMARY

Table 1 is a summary of the results of the independent audit of the FMC's financial statements by the agency's auditors in connection with the FY 2020 audit.

Table 1. Summary of Financial Statement Audit							
Audit Opinion	Unmodified						
Restatement	No						
Material Weaknesses	Beginning balance	New	Resolved	Consolidated	Ending Balance		
None	n/a	n/a	n/a	n/a	n/a		
Total Material Weaknesses	None	None	n/a	n/a	None		

MANAGEMENT ASSURANCES SUMMARY

Table 2 is a summary of management assurances related to the effectiveness of internal control over the FMC's financial reporting and operations, and its conformance with financial management system requirements under Sections 2 and 4, respectively, of the FMFIA. This table also summarizes compliance with the FFMIA, which is not applicable to the Commission.

Table 2. Summary of Management Assurances								
Effectiveness of Internal Control over Financial Reporting (FMFIA § 2)								
Statement of Assurance	Unmodified							
Material Weaknesses	Beginning Balance	New	Resolved	Consolidated	Reassessed	Ending Balance		
Total Material Weaknesses	None	n/a	n/a	n/a	n/a	None		
Effectiveness of Internal Conti	<u> </u>	MFIA §	2)					
Statement of Assurance	Unmodified							
	T	l	I	T =	T = -	1 = = .		
Material Weaknesses	Beginning Balance	New	Resolved	Consolidated	Reassessed	Ending Balance		
[name of weakness]	None	n/a	n/a	n/a	n/a	None		
Total Material Weaknesses	None n/a n/a n/a None							
			•	(======================================				
Compliance with Federal Final		tem Re	quirements	(FMFIA § 4)				
Statement of Assurance	Statement of Assurance Unmodified							
Material Weaknesses	Danimaina Dalamas	Name	Danakand	Consolidated	B	Fudina Balanca		
	Beginning Balance None	New n/a	Resolved n/a	n/a	Reassessed n/a	Ending Balance		
[name of noncompliance]			, -		<u> </u>	None		
Total noncompliances	None	n/a	n/a	n/a	n/a None			
Compliance with Section 803(a) of the Federal Financial Management Improvement Act (FFMIA)								
Agency Auditor						Auditor		
1. Federal Financial Manage	FFMIA does not apply to the FMC n/a			n/a				
2. Applicable Federal Accour	FFMIA does not apply to the FMC			n/a				
3. USSGL at Transaction Leve	3. USSGL at Transaction Level FFMIA does not apply to the FMC n/a							

IMPROPER PAYMENTS INFORMATION ACT

NARRATIVE SUMMARY OF IMPLEMENTATION EFFORTS FOR FY 2020

The FMC complies with the requirements of OMB Circular A-123 (Appendix C), Requirements for Payment Integrity Improvement, which implements the provisions of the Improper Payments Information Act of 2002, as amended by the Improper Payments Elimination and Recovery Act of 2010 (IPERA), and the Improper Payments Elimination and Recovery Improvement Act of 2012 (IPERIA), and directs federal agencies to review and assess all programs and activities they administer, and further identify those deemed to be susceptible to significant improper payments.

During FY 2020 and using its year-end, audited financials, the FMC began its triennial risk assessment analysis in accordance with OMB Circular A-123, which defines significant improper payments to be erroneous payments in a program "exceeding (1) both 1.5 percent and \$10,000,000 of all program or activity payments made during the fiscal year reported or \$100,000,000 (regardless of the improper payment percentage of total program outlays)." The FMC has two programs: operations and administration (0&A) and the Office of Inspector General (OIG). Since the FMC's total FY 2020 appropriation was \$28,000,000, which is well below the significant improper payment threshold tests, the FMC assesses its risk for improper payments at the payment activity level. The assessment considered certain risk factors that would likely cause improper payments. It covers all program disbursement activities including travel, payroll, intragovernmental transactions, and commercial vendor payments. As of September 30, 2020, the FMC does not meet the baseline criteria (both 1.5 percent and \$10,000,000 of the total program) to trigger a quantitative risk assessment as stated in OMB Circular A-123 (Appendix C) and shown in the following chart.

Federal Maritime Commission IPERIA Risk Assessment 2020 (\$millions*)								
Payment Activities	Total Payments (TP)	Improper Payments \$ (IP)	%		Test (2) Met?			
Payroll	\$19.271	\$0.002	0.0085%	No	No			
Travel	\$0.587	\$0.000	0.0000%	No	No			
Administrative Expenses:								
Government Vendors	\$4.973	\$0.000	0.0000%	No	No			
Commercial Vendors	\$3.109	\$0.000	0.0000%	No	No			
FMC	\$27.411	\$0.002	0.0060%	No	No			

Significant improper payments are defined as gross annual improper payments (i.e., the total amount of overpayments and underpayments) in the program exceeding:

Test (1) both 1.5 percent of program outlays and \$10,000,000 of all program or activity payments made during the fiscal year reported, or

Test (2) \$100,000,000 (regardless of the improper payment percentage of total program outlays) *Previous years PARs reported values at the dollar level.

The FMC's authorized budget for FY 2020 was \$28.0 million. Obligations against the FMC's appropriation totaled \$27.411 million, representing 97.9 percent of the funding level. The largest annual disbursements were related to salaries and benefits and represent 68.8 percent of the annual budget. The next largest allocation of funds, 29.1 percent, was for administrative expenses which include the GSA rent, utilities, communications, and IT services and equipment. Based on the results of testing a sample of transactions, our assessment of risk factors, and our reliance on internal controls, including an appropriate segregation of duties, performed at both the service provider level and FMC, we have determined that no FMC programs or activities were susceptible to significant erroneous payments in FY 2020. The following chart denotes the FMC's qualitative risk assessment for FY 2020.

Fiscal year 2020 Systematic Method Qualitative Risk Assessment Questionnaire							
Payment Activities (\$M) Assessment Summary	Overall	Payroll	Admin*	Travel	Purchase Card*		
Total Fiscal Year Payments	\$27.4	\$19.3	\$7.9	\$0.06	\$0.2		
Risk (High, Medium, or Low)	Low	Low	Low	Low	Med		
Total Risk Score	11.0	12.0	10.0	9.0	13.0		
Criteria	Criteria Score						
Is the program new?	1.3	1.0	1.0	1.0	2.0		
Is the process to determine correct payment amounts complex?	1.3	1.0	1.0	1.0	2.0		
Is there a high volume of payments?	1.8	3.0	1.0	1.0	2.0		
Are payments or eligibility decisions made outside the agency (i.e., state or local governments or regional Federal field office)?	1.0	1.0	1.0	1.0	1.0		
Have there been recent changes in program funding, authorities, practices or procedures?	1.5	2.0	1.0	1.0	2.0		
Are the personnel responsible for making program eligibility determinations or certifying that payments are accurate inexperienced or lacking in training?	1.3	1.0	2.0	1.0	1.0		
Are there any programs that pose an inherent risk due to the nature of the program?	1.0	1.0	1.0	1.0	1.0		
Are there significant deficiencies in the audit reports of the agency that might hinder accurate payment certification?	1.0	1.0	1.0	1.0	1.0		
Are there any indicators from prior years' improper payment work that would indicate potential risk?	1.0	1.0	1.0	1.0	1.0		
*Administrative payment activities are predominantly via commercial invoices and intra-governmental							
payments. Purchase card payments are made using the government credit card account.							
Total Risk Score: Low 8-12							

We are confident that the FMC has an efficient and effective process which provides a reasonable assurance that payments are made for legitimate and proper expenses incurred by the FMC. The FMC maintains a very low erroneous payment percentage and strives to reduce payment errors by continuously reviewing, monitoring, and evaluating our programs and activities.

The FMC has not identified any program that constitutes a high-risk for improper payments. Therefore, the FMC considers all payments to fall within the realm of low risk.

The National Finance Center (NFC) became the agency's payroll provider in 2002 and is responsible for monitoring and reporting all payroll-related payments. Any overpayments made to an FMC employee by the NFC on behalf of the FMC, would be offset by NFC. In FY 2020, the FMC processed one overpayment. The FMC did not identify any improper collections through the Intergovernmental Payments and Collections (IPAC). Efforts to recover the overpayment are in process.

Payment Reporting. As described in the preceding discussion and charts, the FMC used the post-payment audit results performed by our financial services provider and the FMC's own internal post-payment audits. The combined audits identified one improper payment for \$1,635 in its payroll payment activity within its Operations and Administration (O&A) program. This produces an improper payment rate for O&A of 0.009% and an overall FMC rate of 0.006%.

Recapture of Improper Payments Reporting and Auditor Recommendations. The FMC will continue to effectively monitor all payments, commercial and intra-governmental, to affect a zero-dollar improper payment rate. The FMC currently has no recommendations from its OIG, who reviews the agency's compliance with reporting and performance requirements regarding improper payments.

Agency Improvement of Payment Accuracy with the Do Not Pay (DNP) Initiative. The table below represents the improper payments made by the FMC in FY 2020 with percentage forecasts through FY 2023. The FMC utilizes the DNP services of its financial services provider, the U.S. Treasury's Bureau of Fiscal Service. In FY 2020, the BFS DNP services effectively helped the FMC avoid making any improper payments to entities identified in the DNP database. Therefore, the FMC will strive to maintain a zero-dollar improper payment rate.

Improper Payments (IP) Information Act Reduction Outlook FY 2020-2023							
(millions)							
Program	FY 20 IP	FY 20	FY 21	FY 21	FY 22	FY 23	
	Outlays	IP%	IP\$	%	%	%	
Inspector General	\$0.000	0.000	\$0.00	0.00	0.00	0.00	
Operational and Administrative	\$0.002	0.009	\$0.00	0.00	0.00	0.00	
FMC	\$0.002	0.006	\$0.00	0.00	0.00	0.00	

Barriers. There are no statutory or regulatory barriers that limit the agency's ability to take corrective actions to address any improper payments.

Accountability. The FMC has a segregation of duties in place to ensure that all invoices processed for payment are legitimate expenses of the agency. All IPAC invoices are received by BFS and forwarded to the Commission's OBF electronically for internal processing and payment

authorization. When an invoice is received, it is first verified as a valid invoice belonging to the agency. OBF matches the invoice to documentation provided by the Contracting Officer's Representative (COR) indicating that goods/services have been received by the Commission and approves the invoice for payment. BFS is advised of the purchase order the invoice is being paid against and the payment amount. OBF also ensures that sufficient funds have been obligated to make the payment and provides BFS with the period of performance. Once OBF staff has processed the payment authorization, the payment information is verified by a second OBF staff member. At that point, the invoice is electronically returned to BFS for processing. When the payment is loaded into the financial database, a final funds availability check is made by the financial system against the fund controls set for the FMC. OBF audits the payment information posted in the financial system.

The Chairman, as the Chief Administrative Officer of the FMC, is ultimately responsible for the efficient and effective utilization of spending authority granted the agency by Congress. The Chairman has delegated administrative funds control to the Director, OBF. The Director, OBF, has the responsibility to ensure that disbursements made by BFS on behalf of the FMC are legitimate expenses of the Commission and that sufficient funds are available to pay the agency's expenses. The OBF is responsible for reducing and recovering improper payments and keeps senior agency officials apprised of all relevant activities.

Agency Information Systems and Other Infrastructure.

The FMC does not have an in-house information system to help reduce improper payments. The agency utilizes the infrastructure and financial system maintained by U.S Treasury's BFS.

In its FY 2021 budget, the FMC requested funding to maintain the inter-agency agreement between the FMC and BFS for financial support and access to its financial system.

FRAUD REDUCTION REPORT

The FMC has a low appetite for fraud. The FMC complies with the *Fraud Risk and Data Analytics Act of 2015* and follows the Standards for Internal Control in the Government through its enterprise risk management program and financial accounting practices. The FMC's Risk Committee, managing risk enterprise-wide, considers fraud risks on a regular basis.

Financial stewardship is an important part of the FMC's risk management strategy. Internal controls and financial and accounting data are subject to multiple levels of monthly and/or annual review performed internally by the FMC and externally by the BFS. The most recent IG risk assessment of the purchase card program, completed in 2019, considered several factors, including: effectiveness of internal controls; training requirements; policies and procedures; any prior problems with the program; and previous audits and reviews. The OIG concluded the risk of illegal, improper, or erroneous use in the FMC's purchase card program is "low," and as a result, an OIG audit or review of the agency's purchase card program was not planned for 2020.

The Commission has financial and administrative controls in place, including an internal controls policy which provides management and internal control processes for identifying and addressing major performance and management challenges and areas at greatest risk of fraud, waste, abuse and mismanagement. In 2020, the FMC's OIG, with the assistance of independent

financial auditors, completed a review of the Commission's administrative control of funds. The *Management Letter on Administrative Control of Funds*, A-20-02a, determined that the Commission has an internal control system in place for its funds control and recommended additional opportunities to further strengthen the agency's controls. The Commission's administrative control of funds policy is in the process of being updated to include those recommendations.

In addition, the Commission's acquisitions policy protects the integrity of the contracting process, and includes ethical requirements and standards of conduct in accordance with the *Procurement Integrity Act* and Federal Acquisition Regulations.

The FMC does not oversee or have responsibility for any credit, grant, or loan programs. No new programs were initiated in FY 2020, and no current programs are at high risk for fraud, abuse, or exposure to waste.

CIVIL MONETARY PENALTY ADJUSTMENT FOR INFLATION

The Federal Civil Penalties Inflation Adjustment Act of 1990, Pub. L. 104-410, as amended by the Debt Collection Improvement Act of 1996, Pub. L. 104-134, and the Federal Civil Penalties Inflation Adjustment Act Improvements Act of 2015, Pub. L. 114-74, requires agencies to make regular and consistent inflationary adjustments of civil monetary penalties to maintain their deterrent effect. Below are the civil penalties that the FMC may impose, authority for imposing the penalty, dates of inflation adjustments, and current penalty levels. The Federal Register notice (85 FR 1760) may be viewed at:

https://www.federalregister.gov/documents/2020/01/13/2020-00294/inflation-adjustment-of-civil-monetary-penalties

Penalty	Statutory Authority	Date of Previous Adjustment	Date of Current Adjustment	Maximum Penalty
Adverse impact on U.S. carriers by foreign shipping practices	46 U.S.C. 42304	January 15, 2019	January 15, 2020	\$2,140,973
Knowing and Willful violation / Shipping Act of 1984, or Commission regulation or order	46 U.S.C. 41107(a)	January 15, 2019	January 15, 2020	\$61,098
Violation of Shipping Act of 1984, Commission regulation or order, not knowing and willful	46 U.S.C. 41107(b)	January 15, 2019	January 15, 2020	\$12,219
Operating in foreign commerce after tariff suspension	46 U.S.C. 41108(b)	January 15, 2019	January 15, 2020	\$122,197
Failure to provide required reports, etc. / Merchant Marine Act of 1920	46 U.S.C. 42104	January 15, 2019	January 15, 2020	\$9,639
Adverse shipping conditions / Merchant Marine Act of 1920	46 U.S.C. 42106	January 15, 2019	January 15, 2020	\$1,927,676
Operating after tariff or service contract suspension / Merchant Marine Act of 1920	46 U.S.C. 42108	January 15, 2019	January 15, 2020	\$96,384
Failure to establish financial responsibility for non-performance of transportation*	46 U.S.C. 44102	January 15, 2019	January 15, 2020	\$24,346 \$812
Failure to establish financial responsibility for death or injury*	46 U.S.C. 44103	January 15, 2019	January 15, 2020	\$24,346 \$812
Program Fraud Civil Remedies Act / makes false claim	31 U.S.C. 3802(a)(1)	January 15, 2019	January 15, 2020	\$11,665
Program Fraud Civil Remedies Act / giving false statement	31 U.S.C. 3802(a)(2)	January 15, 2019	January 15, 2020	\$11,665

^{*}These amounts are based on the penalties established in § 44104 for violations of §§ 44102 and 44103: \$5,000, plus \$200 for each passage sold. These penalties were established in 1966 and, applying the statutory inflation adjustment formula, amount to \$24,346, plus \$812 for each passage sold, in current dollars.

BIENNIAL REVIEW OF USER FEES

Agencies are required by the *Chief Financial Officers Act of 1990* to conduct biennial reviews of fees and other charges that they impose, and to revise these fees and charges to cover program and administrative costs incurred, as necessary. The Commission voted to update user fees and notice will be published in the fourth quarter of CY 2020. User fee rates will next be examined in CY 2022.